

Indicative primary wholesale charges for 2023/2024





Northumbrian Water Limited (NWL)

Indicative primary wholesale charges for 2023/24

Ofwat published its Wholesale Charging rules under section 66E and 117I of the Water Industry Act 1991, which sets out requirements to publish indicative primary wholesale charges for 2023/24.

NWL supplies water serices in the Northumbrian Water (NW) region and in parts of Essex and Suffolk, which are known as Essex & Suffolk Water (ESW).

Prices in the NW and ESW regions are different and are shown on separate tabs. The structure of water tariffs in the two regions are the same.

NWL also supplies sewerage services in the NW region only.

Our Account Managers will be in touch soon to provide the indicative charges in an Excel file with the associated CMOS tariff codes.

Information shown in this document is published on an indicative basis for information only, and the final publication of charges in January 2023 may be different.

Schedule for measured wholesale water supply 2023/24

Standard charges

Standard Charges						
Measured water						
Standing charges	£ per meter per					
<15mm	annum 21.10					
15mm	21.10					
16-19mm	21.10					
20mm	21.10					
21mm	21.10					
22mm	21.10					
23-24mm	21.10					
25mm	35.20					
26-28mm	35.20					
29-30mm	35.20					
31-35mm	35.20					
36-40mm	52.80					
41-42mm	70.33					
43-49mm	70.33					
50mm	175.83					
51-54mm	175.83					
55-64mm	175.83					
65mm	527.50					
66-79mm	527.50					
80mm	527.50					
81-99mm	527.50					
100mm	527.50					
101-199mm	527.50					
200mm	527.50					
201mm and above	527.50					
<40mm inferential	N/A					
40-50mm inferential	N/A					
50-79mm inferential	N/A					
80mm inferential	N/A					
81-100mm inferential	N/A					
>100m inferential	N/A					
Farm troughs	N/A					
Other applicable fixed charges	£ p.a.					
Up to 0.5 MI pa 0.5-1 MI pa	0.00					
1-5 MI pa	0.00					
5-10Ml pa	0.00					
10-15Ml pa	0.00					
15-20Ml pa	0.00					
20-25Ml pa	476.64					
25-50 MI pa	476.64					
50-100 MI pa	5,243.04					
100-150 MI pa	5,243.04					
150-175 MI pa	5,243.04					
175-180 MI pa	40,693.14					
180-250 MI pa	40,693.14					
250-500 MI pa	40,693.14					
500-750 MI pa	40,693.14					
750-1,000 MI pa	40,693.14					
Over 1,000 MI pa	40,693.14					
Ontional Measured service charge falling block tariffs	Ν/Δ					



Standard charges company comments
Our meter charges are determined in the following ranges:
0-24 mm 25-34 mm 35-39 mm 40-49 mm 50-64 mm 65+ mm

Optional Measured service charge falling block tariffs	N/A						
The below table relates to forecast annual usage - it is not a risir	ig block tariff						
Volumetric charges per m ³ – fixed band	Apr	May	Jun-Aug	Sep	Oct-Mar		
Up to 0.5 MI pa	1.1916	1.1916	1.1916	1.1916	1.1916		
0.5-1 MI pa	1.1916	1.1916	1.1916	1.1916	1.1916		
1-3 MI pa	1.1916	1.1916	1.1916	1.1916	1.1916		
3-5 MI pa	1.1916	1.1916	1.1916	1.1916	1.1916		
5-10Ml pa	1.1916	1.1916	1.1916	1.1916	1.1916		
10-15Ml pa	1.1916	1.1916	1.1916	1.1916	1.1916		
15-20Ml pa	1.1916	1.1916	1.1916	1.1916	1.1916		
20-25 MI pa	1.1678	1.1678	1.1678	1.1678	1.1678		
25-50 MI pa	1.1678	1.1678	1.1678	1.1678	1.1678		
50-100 MI pa	1.0724	1.0724	1.0724	1.0724	1.0724		
100-150 MI pa	1.0724	1.0724	1.0724	1.0724	1.0724		
150-175 MI pa	1.0724	1.0724	1.0724	1.0724	1.0724		
175-180 MI pa	0.8699	0.8699	0.8699	0.8699	0.8699		
180-250Ml pa	0.8699	0.8699	0.8699	0.8699	0.8699		
250-500 MI pa	0.8699	0.8699	0.8699	0.8699	0.8699		
500-750 MI pa	0.8699	0.8699	0.8699	0.8699	0.8699		
750-1,000 MI pa	0.8699	0.8699	0.8699	0.8699	0.8699		
1,000-2,500 MI pa	0.8699	0.8699	0.8699	0.8699	0.8699		
2,500 - 3,000 MI pa	0.8699	0.8699	0.8699	0.8699	0.8699		
Over 3,000 MI pa	0.8699	0.8699	0.8699	0.8699	0.8699		
Volumetric charges per m ³ – rising block tariff (forecast volume				al rising blocks sho			
shown vertically)	0-20MI	20-50MI	50-100 M I	100-150MI	150-250MI	250-3,000MI	Over 3,000MI
50MI	N/A	N/A	N/A	N/A	N/A	N/A	N/A
100MI	N/A	N/A	N/A	N/A	N/A	N/A	N/A
150MI+	N/A	N/A	N/A	N/A	N/A	N/A	N/A
Volumetric charges per m³ – falling block tariff (forecast			Rate of individua	al falling blocks sho	own horizontally		
volume shown vertically)	0-20MI	20-50MI	50-100MI	100-150MI	150-250MI	250-3,000MI	Over 3,000MI
<20MI	N/A	N/A	N/A	N/A	N/A	N/A	N/A
20-50MI	N/A	N/A	N/A	N/A	N/A	N/A	N/A
50-100MI	N/A	N/A	N/A	N/A	N/A	N/A	N/A
100-150MI	N/A	N/A	N/A	N/A	N/A	N/A	N/A
150-180MI	N/A	N/A	N/A	N/A	N/A	N/A	N/A
180-250MI	N/A	N/A	N/A	N/A	N/A	N/A	N/A
250-750MI	N/A	N/A	N/A	N/A	N/A	N/A	N/A
750-3,000MI	N/A	N/A	N/A	N/A	N/A	N/A	N/A
3,000MI	N/A	N/A	N/A	N/A	N/A	N/A	N/A

Schedule for measured wholesale water supply 2023/24

Standby charges

Measured water	
Standing charges	£ per meter per
<15mm	annum N/A
15mm	N/A
16-19mm	N/A
20mm	N/A
21mm	N/A
22mm	N/A
23-24mm	N/A
25mm	N/A
26-28mm	N/A
29-30mm	N/A
31-35mm	N/A
36-40mm	N/A
41-42mm	N/A
43-49mm	N/A
50mm	N/A
51-54mm	N/A
55-64mm	N/A N/A
65mm	N/A
66-79mm	N/A
80mm	N/A
81-99mm	N/A
100mm	N/A
101-199mm	N/A N/A
200mm	N/A
201mm and above	N/A
<40mm inferential	N/A
40-50mm inferential	N/A
50-79mm inferential	N/A
80mm inferential	N/A N/A
81-100mm inferential	N/A
>100m inferential	N/A
Farm troughs	N/A
Other applicable fixed charges	£ p.a.
Up to 0.5 MI pa	N/A
0.5-1 MI pa	N/A
1-5 MI pa	N/A
5-10Ml pa	N/A
10-15Ml pa	N/A
15-20Ml pa	N/A
20-25Ml pa	N/A
25-50 MI pa	N/A
50-100 MI pa	N/A
100-150 MI pa	N/A
150-175 MI pa	N/A
175-180 MI pa	N/A
180-250 MI pa	N/A
250-500 MI pa	N/A
500-750 MI pa	N/A
750-1,000 MI pa	N/A
Over 1,000 MI pa	N/A
Optional Measured service charge falling block	tariffs N/A



Standby ch	arges compa	any commer	nts		
We do not	have separa	te tariffs for	this catego	ory.	

Optional Measured Service Charge failing block tarins	IN/A				
The below table relates to forecast annual usage - it is not a rising	ng block tariff				
Volumetric charges per m ³ – fixed band	Apr	May	Jun-Aug	Sep	Oct-Mar
Up to 0.5 MI pa	N/A	N/A	N/A	N/A	N/A
0.5-1 MI pa	N/A	N/A	N/A	N/A	N/A
1-3 MI pa	N/A	N/A	N/A	N/A	N/A
3-5 MI pa	N/A	N/A	N/A	N/A	N/A
5-10Ml pa	N/A	N/A	N/A	N/A	N/A
10-15Ml pa	N/A	N/A	N/A	N/A	N/A
15-20Ml pa	N/A	N/A	N/A	N/A	N/A
20-25 MI pa	N/A	N/A	N/A	N/A	N/A
25-50 MI pa	N/A	N/A	N/A	N/A	N/A
50-100 MI pa	N/A	N/A	N/A	N/A	N/A
100-150 MI pa	N/A	N/A	N/A	N/A	N/A
150-175 MI pa	N/A	N/A	N/A	N/A	N/A
175-180 MI pa	N/A	N/A	N/A	N/A	N/A
180-250Ml pa	N/A	N/A	N/A	N/A	N/A
250-500 MI pa	N/A	N/A	N/A	N/A	N/A
500-750 MI pa	N/A	N/A	N/A	N/A	N/A
750-1,000 MI pa	N/A	N/A	N/A	N/A	N/A
1,000-2,500 MI pa	N/A	N/A	N/A	N/A	N/A
2,500 - 3,000 MI pa	N/A	N/A	N/A	N/A	N/A
Over 3,000 MI pa	N/A	N/A	N/A	N/A	N/A
Volumetric charges per m ³ – rising block tariff (forecast volume			Rate of individu	al rising blocks sh	own horizontally

Volumetric charges per m ³ – rising block tariff (forecast volume	Rate of individual rising blocks shown horizontally						
shown vertically)	0-20MI	20-50MI	50-100MI	100-150MI	150-250MI	250-3,000MI	Over 3,000MI
50MI	N/A	N/A	N/A	N/A	N/A	N/A	N/A
100MI	N/A	N/A	N/A	N/A	N/A	N/A	N/A
150MI+	N/A	N/A	N/A	N/A	N/A	N/A	N/A
Volumetric charges per m³ – falling block tariff (forecast			Rate of individua	al falling blocks sho	own horizontally		
volume shown vertically)	0-20MI	20-50MI	50-100MI	100-150MI	150-250MI	250-3,000MI	Over 3,000MI
<20MI	N/A	N/A	N/A	N/A	N/A	N/A	N/A
20-50MI	N/A	N/A	N/A	N/A	N/A	N/A	N/A
50-100Ml	N/A	N/A	N/A	N/A	N/A	N/A	N/A
100-150MI	N/A	N/A	N/A	N/A	N/A	N/A	N/A
150-180MI	N/A	N/A	N/A	N/A	N/A	N/A	N/A
180-250Ml	N/A	N/A	N/A	N/A	N/A	N/A	N/A
250-750MI	N/A	N/A	N/A	N/A	N/A	N/A	N/A
750-3,000MI	N/A	N/A	N/A	N/A	N/A	N/A	N/A
3,000MI	N/A	N/A	N/A	N/A	N/A	N/A	N/A

Schedule for measured wholesale water supply 2023/24

Interruptible charges

Measured water	<u></u>
Standing charges	£ per meter per
	annum
<15mm	N/A
15mm	N/A
16-19mm	N/A
20mm	N/A
21mm	N/A
22mm	N/A
23-24mm	N/A
25mm	N/A
26-28mm	N/A
29-30mm	N/A
31-35mm	N/A
36-40mm	N/A
41-42mm	N/A
43-49mm	N/A
50mm	N/A
51-54mm	N/A
55-64mm	N/A
65mm	N/A
66-79mm	N/A
80mm	N/A N/A
81-99mm	N/A
100mm	N/A
101-199mm	N/A
200mm	N/A
201mm and above	N/A
<40mm inferential	N/A
40-50mm inferential	N/A
50-79mm inferential	N/A
80mm inferential	N/A
81-100mm inferential	N/A
>100m inferential	N/A
Farm troughs	N/A
Other applicable fixed charges	£ p.a.
Up to 0.5 MI pa	N/A
0.5-1 MI pa	N/A
1-5 MI pa	N/A
5-10Ml pa	N/A
10-15Ml pa	N/A
15-20Ml pa	N/A
20-25Ml pa	N/A
25-50 MI pa	N/A
50-100 Ml pa	N/A
100-150 Ml pa	N/A
150-175 MI pa	N/A
175-180 MI pa	N/A
180-250 MI pa	N/A
250-500 MI pa	N/A
500-750 MI pa	N/A
500-750 Mi ра 750-1,000 MI ра	N/A N/A
Over 1,000 MI pa	N/A
Optional Measured service charge falling block	tariffs N/A



Interruptible charges company comments							
We do not have separate tariffs for this category.							

Optional weasured service charge failing block tarins	IN/A				
The below table relates to forecast annual usage - it is not a	rising block tariff				
Volumetric charges per m ³ – fixed band	Apr	May	Jun-Aug	Sep	Oct-Mar
Up to 0.5 MI pa	N/A	N/A	N/A	N/A	N/A
0.5-1 MI pa	N/A	N/A	N/A	N/A	N/A
1-3 MI pa	N/A	N/A	N/A	N/A	N/A
3-5 MI pa	N/A	N/A	N/A	N/A	N/A
5-10Ml pa	N/A	N/A	N/A	N/A	N/A
10-15Ml pa	N/A	N/A	N/A	N/A	N/A
15-20Ml pa	N/A	N/A	N/A	N/A	N/A
20-25 MI pa	N/A	N/A	N/A	N/A	N/A
25-50 MI pa	N/A	N/A	N/A	N/A	N/A
50-100 MI pa	N/A	N/A	N/A	N/A	N/A
100-150 MI pa	N/A	N/A	N/A	N/A	N/A
150-175 MI pa	N/A	N/A	N/A	N/A	N/A
175-180 MI pa	N/A	N/A	N/A	N/A	N/A
180-250Ml pa	N/A	N/A	N/A	N/A	N/A
250-500 MI pa	N/A	N/A	N/A	N/A	N/A
500-750 MI pa	N/A	N/A	N/A	N/A	N/A
750-1,000 MI pa	N/A	N/A	N/A	N/A	N/A
1,000-2,500 MI pa	N/A	N/A	N/A	N/A	N/A
2,500 - 3,000 MI pa	N/A	N/A	N/A	N/A	N/A
Over 3,000 MI pa	N/A	N/A	N/A	N/A	N/A
Volumetric charges per m ³ – rising block tariff (forecast volumetric charges per m ³ – rising block tariff (forecast volumetric charges per m ³ – rising block tariff (forecast volumetric charges per m ³ – rising block tariff (forecast volumetric charges per m ³ – rising block tariff (forecast volumetric charges per m ³ – rising block tariff (forecast volumetric charges per m ³ – rising block tariff (forecast volumetric charges per m ³ – rising block tariff (forecast volumetric charges per m ³ – rising block tariff (forecast volumetric charges per m ³ – rising block tariff (forecast volumetric charges per m ³ – rising block tariff (forecast volumetric charges per m ³ – rising block tariff (forecast volumetric charges per m ³ – rising block tariff (forecast volumetric charges per m ³ – rising block tariff (forecast volumetric charges per m ³ – rising block tariff (forecast charges per m ³ – rising block tariff (forecast charges per m ³ – rising block tariff (forecast charges per m ³ – rising block tariff (forecast charges per m ³ – rising block tariff (forecast charges per m ³ – rising block tariff (forecast charges per m ³ – rising block tariff (forecast charges per m ³ – rising block tariff (forecast charges per m ³ – rising block tariff (forecast charges per m ³ – rising block tariff (forecast charges per m ³ – rising block tariff (forecast charges per m ³ – rising block tariff (forecast charges per m ³ – rising block tariff (forecast charges per m ³ – rising block tariff (forecast charges per m ³ – rising block tariff (forecast charges per m ³ – rising block tariff (forecast charges per m ³ – rising per m ³ – rising block tariff (forecast charges per m ³ – rising per m ³ – rising block tariff (forecast charges per m ³ – rising	ıme		Rate of individu	al rising blocks sh	own horizontally

Volumetric charges per m ³ – rising block tariff (forecast volume	Rate of individual rising blocks shown horizontally						
shown vertically)	0-20MI	20-50MI	50-100MI	100-150MI	150-250MI	250-3,000MI	Over 3,000MI
50MI	N/A	N/A	N/A	N/A	N/A	N/A	N/A
100MI	N/A	N/A	N/A	N/A	N/A	N/A	N/A
150MI+	N/A	N/A	N/A	N/A	N/A	N/A	N/A
Volumetric charges per m³ – falling block tariff (forecast			Rate of individua	al falling blocks sho	own horizontally		
volume shown vertically)	0-20MI	20-50MI	50-100MI	100-150MI	150-250MI	250-3,000MI	Over 3,000MI
<20Ml	N/A	N/A	N/A	N/A	N/A	N/A	N/A
20-50MI	N/A	N/A	N/A	N/A	N/A	N/A	N/A
50-100Ml	N/A	N/A	N/A	N/A	N/A	N/A	N/A
100-150MI	N/A	N/A	N/A	N/A	N/A	N/A	N/A
150-180MI	N/A	N/A	N/A	N/A	N/A	N/A	N/A
180-250MI	N/A	N/A	N/A	N/A	N/A	N/A	N/A
250-750MI	N/A	N/A	N/A	N/A	N/A	N/A	N/A
750-3,000MI	N/A	N/A	N/A	N/A	N/A	N/A	N/A
3,000MI	N/A	N/A	N/A	N/A	N/A	N/A	N/A

Schedule for measured wholesale water supply 2023/24

Non-potable charges

Non-potable charges	
Measured water	
Standing charges	£ per meter per
<15mm	annum 21.10
15mm	21.10
16-19mm	21.10
20mm	21.10
21mm	21.10
22mm	21.10
23-24mm	21.10
25mm	35.20
26-28mm	35.20
29-30mm	35.20
31-35mm	35.20
36-40mm	52.80
41-42mm	70.33
43-49mm	70.33
50mm	175.83
51-54mm	175.83
55-64mm	175.83
65mm	527.50
66-79mm	527.50
80mm	527.50
81-99mm	527.50
100mm	527.50
101-199mm 200mm	527.50
201mm and above	527.50 527.50
<40mm inferential	N/A
40-50mm inferential	N/A
50-79mm inferential	N/A
80mm inferential	N/A
81-100mm inferential	N/A
>100m inferential	N/A
Farm troughs	N/A
Other applicable fixed charges	£ p.a.
Up to 0.5 MI pa	10,449.30
0.5-1 MI pa	10,449.30
1-5 MI pa	10,449.30
5-10Ml pa	10,449.30
10-15MI pa	10,449.30
15-20Ml pa	10,449.30
20-25Ml pa 25-50 Ml pa	10,449.30
50-100 MI pa	10,449.30
50-100 MI pa 100-150 MI pa	10,449.30 10,449.30
150-175 MI pa	10,449.30
175-180 MI pa	10,449.30
180-250 MI pa	10,449.30
250-500 MI pa	10,449.30
500-750 MI pa	10,449.30
750-1,000 MI pa	10,449.30
Over 1,000 MI pa	10,449.30
Optional Measured service charge falling block tariffs	N/A



Non-potable charges company comments
Note 2: Non-potable charges are only available for supplies from the Teesside Industrial Raw Water System.
Note 3 : Non-potable charges are in addition to potable charges where a site is supplied both potable and non-potable water
Note 4: Our meter charges are determined in the following ranges:
0-24 mm 25-34 mm 35-39 mm 40-49 mm 50-64 mm 65+ mm

Over 1,000 MI pa	10,449.30						
	N/A						
The below table relates to forecast annual usage - it is not a risin	g block tariff						
Volumetric charges per m³ – fixed band	Apr	May	Jun-Aug	Sep	Oct-Mar		
Up to 0.5 MI pa	0.3264	0.3264	0.3264	0.3264	0.3264		
0.5-1 MI pa	0.3264	0.3264	0.3264	0.3264	0.3264		
1-3 MI pa	0.3264	0.3264	0.3264	0.3264	0.3264		
3-5 MI pa	0.3264	0.3264	0.3264	0.3264	0.3264		
5-10Ml pa	0.3264	0.3264	0.3264	0.3264	0.3264		
10-15Ml pa	0.3264	0.3264	0.3264	0.3264	0.3264		
15-20Ml pa	0.3264	0.3264	0.3264	0.3264	0.3264		
20-25 MI pa	0.3264	0.3264	0.3264	0.3264	0.3264		
25-50 MI pa	0.3264	0.3264	0.3264	0.3264	0.3264		
50-100 MI pa	0.3264	0.3264	0.3264	0.3264	0.3264		
100-150 MI pa	0.3264	0.3264	0.3264	0.3264	0.3264		
150-175 MI pa	0.3264	0.3264	0.3264	0.3264	0.3264		
175-180 MI pa	0.3264	0.3264	0.3264	0.3264	0.3264		
180-250Ml pa	0.3264	0.3264	0.3264	0.3264	0.3264		
250-500 MI pa	0.3264	0.3264	0.3264	0.3264	0.3264		
500-750 MI pa	0.3264	0.3264	0.3264	0.3264	0.3264		
750-1,000 MI pa	0.3264	0.3264	0.3264	0.3264	0.3264		
1,000-2,500 MI pa	0.3264	0.3264	0.3264	0.3264	0.3264		
2,500 - 3,000 MI pa	0.3264	0.3264	0.3264	0.3264	0.3264		
Over 3,000 MI pa	0.3264	0.3264 0.3264	0.3264	0.3264	0.3264		
Over 3,000 Ml pa Volumetric charges per m³ – rising block tariff (forecast volume	0.3264	0.3264	0.3264 Rate of individua	0.3264 al rising blocks sho	0.3264 own horizontally		
Over 3,000 MI pa Volumetric charges per m³ – rising block tariff (forecast volume shown vertically)	0.3264 0-20MI	0.3264 20-50M I	0.3264 Rate of individua 50-100MI	0.3264 al rising blocks sho 100-150Ml	0.3264 own horizontally 150-250Ml	250-3,000MI	Over 3,000MI
Over 3,000 MI pa Volumetric charges per m ³ – rising block tariff (forecast volume shown vertically) 50MI	0.3264 0-20MI N/A	0.3264 20-50MI N/A	0.3264 Rate of individua 50-100MI N/A	0.3264 al rising blocks sho 100-150MI N/A	0.3264 own horizontally 150-250MI N/A	N/A	N/A
Over 3,000 MI pa Volumetric charges per m³ – rising block tariff (forecast volume shown vertically) 50MI 100MI	0.3264 0-20MI N/A N/A	0.3264 20-50MI N/A N/A	0.3264 Rate of individua 50-100MI N/A N/A	0.3264 al rising blocks sho 100-150MI N/A N/A	0.3264 own horizontally 150-250MI N/A N/A	N/A N/A	N/A N/A
Over 3,000 MI pa Volumetric charges per m³ – rising block tariff (forecast volume shown vertically) 50MI 100MI 150MI+	0.3264 0-20MI N/A	0.3264 20-50MI N/A	0.3264 Rate of individua 50-100MI N/A N/A N/A N/A	0.3264 al rising blocks sho 100-150MI N/A N/A N/A	0.3264 own horizontally 150-250MI N/A N/A N/A	N/A	N/A
Over 3,000 Ml pa Volumetric charges per m³ – rising block tariff (forecast volume shown vertically) 50Ml 100Ml 150Ml+ Volumetric charges per m³ – falling block tariff (forecast	0.3264 0-20MI N/A N/A N/A	0.3264 20-50MI N/A N/A N/A	0.3264 Rate of individua 50-100MI N/A N/A N/A N/A Rate of individua	0.3264 al rising blocks sho 100-150MI N/A N/A N/A N/A I falling blocks sho	0.3264 own horizontally 150-250MI N/A N/A N/A own horizontally	N/A N/A N/A	N/A N/A N/A
Over 3,000 Ml pa Volumetric charges per m³ – rising block tariff (forecast volume shown vertically) 50Ml 100Ml 150Ml+ Volumetric charges per m³ – falling block tariff (forecast volume shown vertically)	0.3264 0-20MI N/A N/A N/A 0-20MI	0.3264 20-50MI N/A N/A N/A N/A	0.3264 Rate of individua 50-100MI N/A N/A N/A N/A Rate of individua 50-100MI	0.3264 al rising blocks sho 100-150MI N/A N/A N/A N/A al falling blocks sho 100-150MI	0.3264 own horizontally 150-250MI N/A N/A N/A own horizontally 150-250MI	N/A N/A N/A 250-3,000MI	N/A N/A N/A Over 3,000MI
Over 3,000 MI pa Volumetric charges per m³ – rising block tariff (forecast volume shown vertically) 50MI 100MI 150MI+ Volumetric charges per m³ – falling block tariff (forecast volume shown vertically) <20MI	0.3264 0-20MI N/A N/A N/A 0-20MI N/A	0.3264 20-50MI N/A N/A N/A 20-50MI N/A	0.3264 Rate of individua 50-100MI N/A N/A N/A Rate of individua 50-100MI N/A	0.3264 al rising blocks sho 100-150Ml N/A N/A N/A N/A N/A 1 falling blocks sho 100-150Ml N/A	0.3264 own horizontally 150-250MI N/A N/A N/A own horizontally 150-250MI N/A	N/A N/A N/A 250-3,000MI N/A	N/A N/A N/A Over 3,000MI N/A
Over 3,000 Ml pa Volumetric charges per m³ – rising block tariff (forecast volume shown vertically) 50Ml 100Ml 150Ml+ Volumetric charges per m³ – falling block tariff (forecast volume shown vertically) <20Ml 20-50Ml	0.3264 0-20MI N/A N/A N/A 0-20MI N/A N/A	0.3264 20-50MI N/A N/A N/A 20-50MI N/A N/A	0.3264 Rate of individue 50-100MI N/A N/A N/A N/A Rate of individue 50-100MI N/A N/A	0.3264 al rising blocks sho 100-150Ml N/A N/A N/A N/A 1 falling blocks sho 100-150Ml N/A N/A	0.3264 own horizontally 150-250MI N/A N/A N/A own horizontally 150-250MI N/A N/A	N/A N/A N/A 250-3,000MI N/A N/A	N/A N/A N/A Over 3,000MI N/A N/A
Over 3,000 MI pa Volumetric charges per m³ – rising block tariff (forecast volume shown vertically) 50MI 100MI 150MI+ Volumetric charges per m³ – falling block tariff (forecast volume shown vertically) <20MI 20-50MI 50-100MI	0.3264 0-20MI N/A N/A N/A 0-20MI N/A N/A N/A	0.3264 20-50MI N/A N/A N/A 20-50MI N/A N/A N/A	0.3264 Rate of individua 50-100MI N/A N/A N/A N/A Rate of individua 50-100MI N/A N/A N/A N/A N/A	0.3264 al rising blocks sho 100-150Ml N/A N/A N/A N/A I falling blocks sho 100-150Ml N/A	0.3264 own horizontally 150-250MI N/A N/A N/A N/A own horizontally 150-250MI N/A N/A N/A N/A N/A N/A	N/A N/A N/A 250-3,000MI N/A N/A N/A	N/A N/A N/A Over 3,000MI N/A N/A N/A
Over 3,000 MI pa Volumetric charges per m³ – rising block tariff (forecast volume shown vertically) 50MI 100MI 150MI+ Volumetric charges per m³ – falling block tariff (forecast volume shown vertically) <20MI 20-50MI 20-50MI 150-100MI 100-150MI	0.3264 0-20MI N/A N/A N/A N/A 0-20MI N/A N/A N/A N/A N/A	0.3264 20-50MI N/A N/A N/A N/A N/A N/A N/A N/	0.3264 Rate of individue 50-100MI N/A N/A N/A Rate of individue 50-100MI N/A N/A N/A N/A N/A N/A N/A N/A	0.3264 al rising blocks sho 100-150Ml N/A N/A N/A N/A If falling blocks sho 100-150Ml N/A	0.3264 own horizontally 150-250MI N/A N/A N/A N/A Own horizontally 150-250MI N/A N/A N/A N/A N/A N/A N/A	N/A N/A N/A N/A 250-3,000MI N/A N/A N/A N/A	N/A N/A N/A Over 3,000MI N/A N/A N/A N/A
Over 3,000 Ml pa Volumetric charges per m³ – rising block tariff (forecast volume shown vertically) 50Ml 100Ml 150Ml+ Volumetric charges per m³ – falling block tariff (forecast volume shown vertically) <20Ml 20-50Ml 50-100Ml 100-150Ml 150-180Ml	0.3264 0-20MI N/A N/A N/A N/A N/A N/A N/A N/	0.3264 20-50MI N/A N/A N/A N/A N/A N/A N/A N/	0.3264 Rate of individue 50-100MI N/A N/A N/A Rate of individue 50-100MI N/A N/A N/A N/A N/A N/A N/A N/A N/A	0.3264 al rising blocks sho 100-150MI N/A N/A N/A I falling blocks sho 100-150MI N/A	0.3264 own horizontally 150-250MI N/A N/A N/A N/A own horizontally 150-250MI N/A	N/A N/A N/A 250-3,000MI N/A N/A N/A N/A N/A	N/A N/A N/A Over 3,000MI N/A N/A N/A N/A N/A
Over 3,000 MI pa Volumetric charges per m³ – rising block tariff (forecast volume shown vertically) 50MI 100MI 150MI+ Volumetric charges per m³ – falling block tariff (forecast volume shown vertically) <20MI 20-50MI 50-100MI 100-150MI 150-180MI	0.3264 0-20MI N/A N/A N/A 0-20MI N/A N/A N/A N/A N/A	0.3264 20-50MI N/A N/A N/A N/A N/A N/A N/A N/A	0.3264 Rate of inclividus 50-100MI N/A N/A N/A Rate of inclividus 50-100MI N/A	0.3264 al rising blocks sho 100-150MI N/A N/A N/A N/A I falling blocks sho 100-150MI N/A	0.3264 own horizontally 150-250MI N/A N/A N/A Own horizontally 150-250MI N/A	N/A N/A N/A 250-3.000MI N/A N/A N/A N/A N/A N/A	N/A N/A N/A Over 3,000MI N/A N/A N/A N/A N/A
Over 3,000 MI pa Volumetric charges per m³ – rising block tariff (forecast volume shown vertically) 50MI 100MI 150MI+ Volumetric charges per m³ – falling block tariff (forecast volume shown vertically) <20MI 20-50MI 50-100MI 100-150MI 150-180MI 180-250MI 280-750MI	0.3264 0-20MI N/A N/A N/A 0-20MI N/A N/A N/A N/A N/A N/A N/A N/	0.3264 20-50MI N/A N/A N/A N/A N/A N/A N/A N/A	0.3264 Rate of individue 50-100MI N/A N/A N/A Rate of individue 50-100MI N/A	0.3264 al rising blocks sho 100-150Ml N/A N/A N/A N/A 1 falling blocks sho 100-150Ml N/A	0.3264 own horizontally 150-250MI N/A N/A N/A N/A Own horizontally 150-250MI N/A	N/A N/A N/A 250-3,000MI N/A N/A N/A N/A N/A N/A	N/A N/A N/A N/A Over 3,000MI N/A N/A N/A N/A N/A N/A N/A
Over 3,000 Ml pa Volumetric charges per m³ – rising block tariff (forecast volume shown vertically) 50Ml 100Ml 150Ml+ Volumetric charges per m³ – falling block tariff (forecast volume shown vertically) <20Ml 20-50Ml 50-100Ml 150-150Ml 150-180Ml 180-250Ml 250-750Ml 750-3,000Ml	0.3264 0-20MI N/A N/A N/A N/A N/A N/A N/A N/	0.3264 20-50MI N/A N/A N/A N/A N/A N/A N/A N/	0.3264 Rate of individue 50-100MI N/A N/A N/A Rate of individue 50-100MI N/A	0.3264 al rising blocks sho 100-150MI N/A N/A N/A I falling blocks sho 100-150MI N/A	0.3264 own horizontally 150-250MI N/A N/A N/A N/A own horizontally 150-250MI N/A	N/A N/A N/A 250-3,000MI N/A N/A N/A N/A N/A N/A N/A N/A	N/A N/A N/A N/A N/A N/A N/A N/A N/A N/A
Over 3,000 MI pa Volumetric charges per m³ – rising block tariff (forecast volume shown vertically) 50MI 100MI 150MI+ Volumetric charges per m³ – falling block tariff (forecast volume shown vertically) <20MI 20-50MI 50-100MI 100-150MI 150-180MI 180-250MI 280-750MI	0.3264 0-20MI N/A N/A N/A 0-20MI N/A N/A N/A N/A N/A N/A N/A N/	0.3264 20-50MI N/A N/A N/A N/A N/A N/A N/A N/A	0.3264 Rate of individue 50-100MI N/A N/A N/A Rate of individue 50-100MI N/A	0.3264 al rising blocks sho 100-150Ml N/A N/A N/A N/A 1 falling blocks sho 100-150Ml N/A	0.3264 own horizontally 150-250MI N/A N/A N/A N/A Own horizontally 150-250MI N/A	N/A N/A N/A 250-3,000MI N/A N/A N/A N/A N/A N/A	N/A N/A N/A N/A Over 3,000MI N/A N/A N/A N/A N/A N/A N/A
Over 3,000 Ml pa Volumetric charges per m³ – rising block tariff (forecast volume shown vertically) 50Ml 100Ml 150Ml+ Volumetric charges per m³ – falling block tariff (forecast volume shown vertically) <20Ml 20-50Ml 50-100Ml 150-150Ml 150-180Ml 180-250Ml 250-750Ml 750-3,000Ml	0.3264 0-20MI N/A N/A N/A N/A N/A N/A N/A N/	0.3264 20-50MI N/A N/A N/A N/A N/A N/A N/A N/	0.3264 Rate of individue 50-100MI N/A N/A N/A Rate of individue 50-100MI N/A	0.3264 al rising blocks sho 100-150MI N/A N/A N/A I falling blocks sho 100-150MI N/A	0.3264 own horizontally 150-250MI N/A N/A N/A N/A own horizontally 150-250MI N/A	N/A N/A N/A 250-3,000MI N/A N/A N/A N/A N/A N/A N/A N/A	N/A N/A N/A N/A N/A N/A N/A N/A N/A N/A
Over 3,000 Ml pa Volumetric charges per m³ – rising block tariff (forecast volume shown vertically) 50Ml 100Ml 150Ml+ Volumetric charges per m³ – falling block tariff (forecast volume shown vertically) <20Ml 20-50Ml 50-100Ml 150-150Ml 150-180Ml 180-250Ml 250-750Ml 750-3,000Ml	0.3264 0-20MI N/A N/A N/A N/A N/A N/A N/A N/	0.3264 20-50MI N/A N/A N/A N/A N/A N/A N/A N/	0.3264 Rate of individue 50-100MI N/A N/A N/A Rate of individue 50-100MI N/A	0.3264 al rising blocks sho 100-150MI N/A N/A N/A I falling blocks sho 100-150MI N/A	0.3264 own horizontally 150-250MI N/A N/A N/A N/A own horizontally 150-250MI N/A	N/A N/A N/A 250-3,000MI N/A N/A N/A N/A N/A N/A N/A N/A	N/A N/A N/A N/A N/A N/A N/A N/A N/A N/A
Over 3,000 Ml pa Volumetric charges per m³ – rising block tariff (forecast volume shown vertically) 50Ml 100Ml 150Ml+ Volumetric charges per m³ – falling block tariff (forecast volume shown vertically) 220Ml 20-50Ml 50-100Ml 150-180Ml 150-180Ml 180-250Ml 250-750Ml 750-3,000Ml	0.3264 0-20MI N/A N/A N/A N/A N/A N/A N/A N/	0.3264 20-50MI N/A N/A N/A N/A N/A N/A N/A N/	0.3264 Rate of individue 50-100MI N/A N/A N/A Rate of individue 50-100MI N/A	0.3264 al rising blocks sho 100-150MI N/A N/A N/A I falling blocks sho 100-150MI N/A	0.3264 own horizontally 150-250MI N/A N/A N/A N/A own horizontally 150-250MI N/A	N/A N/A N/A 250-3,000MI N/A N/A N/A N/A N/A N/A N/A N/A	N/A N/A N/A N/A N/A N/A N/A N/A N/A N/A

Schedule for measured wholesale water supply 2023/24

Max demand (reservation)

Measured water (potable)	
Standing charges	£ per meter per annum
<15mm	N/A
15mm	N/A
16-19mm	N/A
20mm	N/A
21mm	N/A
22mm	N/A
23-24mm	N/A
25mm	N/A
26-28mm	N/A N/A
29-30mm	N/A N/A
31-35mm	N/A N/A
	N/A N/A
36-40mm	
41-42mm	N/A
43-49mm	N/A
50mm	N/A
51-54mm	N/A
55-64mm	N/A
65mm	N/A
66-79mm	N/A
80mm	N/A
81-99mm	N/A
100mm	N/A
101-199mm	N/A
200mm	N/A
201mm and above	N/A
<40mm inferential	N/A
40-50mm inferential	N/A
50-79mm inferential	N/A
80mm inferential	N/A
81-100mm inferential	N/A
>100m inferential	N/A
Farm troughs	N/A
Other applicable fixed charges	£ p.a.
Up to 0.5 MI pa	N/A
0.5-1 MI pa	N/A
1-5 MI pa	N/A
5-10Ml pa	N/A
10-15Ml pa	N/A
15-20Ml pa	N/A
20-25MI pa	N/A
25-50 MI pa	N/A
50-100 MI pa	N/A
100-150 MI pa	N/A
150-175 MI pa	N/A
175-180 MI pa	N/A
180-250 MI pa	N/A
250-500 MI pa	N/A
500-750 MI pa	N/A
750-1,000 MI pa	N/A
Over 1,000 MI pa	N/A
Optional Measured service charge falling block tariffs	N/A



Max demand (reservation) charges company comments We do not have separate tariffs for this category.	.					
We do not have separate tariffs for this category.	Max demand (reservation) charges company comments					
	We do not have separate tariffs for this category.					

Optional Measured service charge falling block tariffs	N/A				
The below table relates to forecast annual usage - it is not a rising	ng block tariff				
Volumetric charges per m ³ – fixed band	Apr	May	Jun-Aug	Sep	Oct-Mar
Up to 0.5 MI pa	N/A	N/A	N/A	N/A	N/A
0.5-1 MI pa	N/A	N/A	N/A	N/A	N/A
1-3 MI pa	N/A	N/A	N/A	N/A	N/A
3-5 MI pa	N/A	N/A	N/A	N/A	N/A
5-10Ml pa	N/A	N/A	N/A	N/A	N/A
10-15Ml pa	N/A	N/A	N/A	N/A	N/A
15-20Ml pa	N/A	N/A	N/A	N/A	N/A
20-25 MI pa	N/A	N/A	N/A	N/A	N/A
25-50 MI pa	N/A	N/A	N/A	N/A	N/A
50-100 MI pa	N/A	N/A	N/A	N/A	N/A
100-150 MI pa	N/A	N/A	N/A	N/A	N/A
150-175 MI pa	N/A	N/A	N/A	N/A	N/A
175-180 MI pa	N/A	N/A	N/A	N/A	N/A
180-250Ml pa	N/A	N/A	N/A	N/A	N/A
250-500 MI pa	N/A	N/A	N/A	N/A	N/A
500-750 MI pa	N/A	N/A	N/A	N/A	N/A
750-1,000 MI pa	N/A	N/A	N/A	N/A	N/A
1,000-2,500 MI pa	N/A	N/A	N/A	N/A	N/A
2,500 - 3,000 MI pa	N/A	N/A	N/A	N/A	N/A
Over 3,000 MI pa	N/A	N/A	N/A	N/A	N/A
Malamataia ahannaa nan m ³ miaina hlaali tariff (fanaasataalama			Poto of individu	al ricina blacke ch	oven horizontally

Volumetric charges per m° – rising block tariff (forecast volume		Rate of individual rising blocks shown horizontally					
shown vertically)	0-20MI	20-50MI	50-100MI	100-150MI	150-250MI	250-3,000MI	Over 3,000MI
50MI	N/A	N/A	N/A	N/A	N/A	N/A	N/A
100MI	N/A	N/A	N/A	N/A	N/A	N/A	N/A
150MI+	N/A	N/A	N/A	N/A	N/A	N/A	N/A
Volumetric charges per m³ – falling block tariff (forecast			Rate of individua	al falling blocks sh	own horizontally		
volume shown vertically)	0-20 M I	20-50MI	50-100MI	100-150MI	150-250MI	250-3,000MI	Over 3,000MI
<20MI	N/A	N/A	N/A	N/A	N/A	N/A	N/A
20-50MI	N/A	N/A	N/A	N/A	N/A	N/A	N/A
50-100MI	N/A	N/A	N/A	N/A	N/A	N/A	N/A
100-150MI	N/A	N/A	N/A	N/A	N/A	N/A	N/A
150-180MI	N/A	N/A	N/A	N/A	N/A	N/A	N/A
180-250MI	N/A	N/A	N/A	N/A	N/A	N/A	N/A
250-750MI	N/A	N/A	N/A	N/A	N/A	N/A	N/A
750-3,000MI	N/A	N/A	N/A	N/A	N/A	N/A	N/A
3,000MI	N/A	N/A	N/A	N/A	N/A	N/A	N/A

Schedule for measured wholesale water supply 2023/24



Maximum daily demand charges	£ per m³ per day
10-25 MI pa	N/A
25MI-250MI	N/A
250MI-500MI	N/A
Over 500MI	N/A


Other applicable fixed charges (reservation tariff) – reservation fee	Apr-Sep	Oct-Mar
0.3MI peak monthly demand	N/A	N/A
0.4MI peak monthly demand	N/A	N/A
0.5MI peak monthly demand	N/A	N/A
0.6MI peak monthly demand	N/A	N/A
0.7MI peak monthly demand	N/A	N/A
0.8MI peak monthly demand	N/A	N/A
0.9MI peak monthly demand	N/A	N/A
1.0MI peak monthly demand	N/A	N/A
Each additional 0.1Ml peak monthly demand	N/A	N/A
Reservation charge for reserved capacity tariffs	N/A	N/A

Volumetric charges per m³ (reservation tariff)	Within reservation volume	In excess of reservation volume
Up to 350Ml pa	N/A	N/A
Over 350Ml pa	N/A	N/A

Schedule for measured wholesale water supply – unmeasured 2023/24



Unmeasured water	
Standing / fixed charge	£ Per annum
Minimum charge	N/A
RV min< £1,001	N/A
RV £1,001 - £5,000	N/A
RV £5,001 - £50,000	N/A
RV >£50,000	N/A
No / Zero RV	N/A
Licence charge (mixed properties)	N/A
Licence charge (standard commercial)	N/A
Assessed Tariff - Band 1	67.0
Assessed Tariff - Band 2	201.09
Assessed Tariff - Band 3	595.80
Assessed description 4	N/A
Assessed description 5	N/A
Assessed description 6	N/A
Assessed description 7	N/A
Assessed description 8	N/A
Assessed description 9	N/A
Assessed description 10	N/A
Variable	£ per unit
RV < £1,001	N/A
RV £1,001 - £5,000	N/A
RV £5,001 - £50,000	N/A
RV >£50,000	N/A
Estimated volume (m3)	N/A
Assessed description 1	N/A
Assessed description 2	N/A
Assessed description 3	N/A
Assessed description 4	N/A
Assessed description 5	N/A
Assessed description 6	N/A
Assessed description 7	N/A
Assessed description 8	N/A
Assessed description 9	N/A
Assessed description 10	N/A
Other	£ Per annum
Sprinkler	N/A
Meter minimum equivalent	N/A
Single lock-up garage	N/A
Water/washdown Points 1	N/A
Allotment Tanks 1	N/A
Cricket Pitch	N/A
Tennis Court	N/A
Ornamental Pond/Fountain	N/A
Block lock-up garage	N/A
Swimming pool <90m3 capacity	N/A
Swimming pool 90+m3 capacity	N/A
Supplementary charges - swimming pool (circulating)	N/A
Supplementary charges - swimming pool (non-circulating)	N/A
Other - description 1	N/A
Other - description 2	N/A
Other - description 3	N/A
Other - description 4	N/A
Other - description 5	N/A





Area-based charges (£ p.a.)					
Fixed charge	Surface Water Drainage only	Highway drainage only	Surface water and highway drainage		
0-20 m2	83.74	33.00	0.0		
21-99 m2	83.74	33.00	0.0		
100-124 m2	83.74	33.00	0.0		
125-199 m2	83.74	33.00	0.0		
200-299 m2	83.74	33.00	0.0		
300-349 m2	83.74	33.00	0.0		
350-499 m2	258.20	101.70	0.0		
500-649 m2	258.20	101.70	0.0		
650-749 m2	258.20	101.70	0.0		
750-9,999 m2	537.33	211.70	0.0		
1,000-1,499 m2	537.33	211.70	0.0		
1,500-1,999 m2	956.03	376.70	0.0		
2,000-2,499 m2	956.03	376.70	0.0		
2,500-2,999 m2	1789.94	705.30	0.0		
3,000-4,999 m2	1789.94	705.30	0.0		
5,000-6,999 m2	2972.78	1171.60	0.0		
7,000-7,499 m2	2972.78	1171.60	0.0		
7,500-9,999 m2	4155.60	1637.70	0.0		
10,000-11,999 m2	5921.11	2333.40	0.0		
12,000-14,999 m2	5921.11	2333.40	0.0		
15,000-17,999 m2	9420.76	3712.60	0.0		
18,000-19,999 m2	9420.76	3712.60	0.0		
20,000-24,999 m2	9420.76	3712.60	0.0		
25,000-29,999 m2	17477.23	6887.40	0.0		
30,000-34,999 m2	17477.23	6887.40	0.0		
35,000-39,999 m2	17477.23	6887.40	0.0		
40,000-44,999 m2	17477.23	6887.40	0.0		
45,000-49,999 m2	17477.23	6887.40	0.0		
50,000-74,999 m2	28656.53	11292.90	0.0		
75,000-99,999 m2	39465.97	15552.60	0.0		
100,000-124,999 m2	49895.09	19662.50	0.0		
125,000-149,999 m2	59626.37	23497.40	0.0		
150,000 m2 and above	73904.04	29123.90	0.0		

Company comments

Note 1: For properties charged the sewerage large user tariff (for volumes greater than 50,000m3 per year) a charge of £1,900 per site per year is applied in addition to the charges shown in the tables on the left.

Meter based charges (£ p.a.)						
Fixed charge	Full (Foul, Surface Water Drainage, and Highway Drainage)	Abated	Foul only	Highway drainage only	Surface water drainage only	Surface Water Drainage and Highway Drainage
<15mm	N/A	N/A	N/A	N/A	N/A	N/A
15-19mm	N/A	N/A	N/A	N/A	N/A	N/A
20-22mm	N/A	N/A	N/A	N/A	N/A	N/A
23-24mm	N/A	N/A	N/A	N/A	N/A	N/A
25-28mm	N/A	N/A	N/A	N/A	N/A	N/A
29mm	N/A	N/A	N/A	N/A	N/A	N/A
30-39mm	N/A	N/A	N/A	N/A	N/A	N/A
40-42mm	N/A	N/A	N/A	N/A	N/A	N/A
43-49mm	N/A	N/A	N/A	N/A	N/A	N/A
50-64mm	N/A	N/A	N/A	N/A	N/A	N/A
65mm	N/A	N/A	N/A	N/A	N/A	N/A
66-79mm	N/A	N/A	N/A	N/A	N/A	N/A
80mm	N/A	N/A	N/A	N/A	N/A	N/A
81-99mm	N/A	N/A	N/A	N/A	N/A	N/A
100mm	N/A	N/A	N/A	N/A	N/A	N/A
101-124mm	N/A	N/A	N/A	N/A	N/A	N/A
125-149mm	N/A	N/A	N/A	N/A	N/A	N/A
150mm	N/A	N/A	N/A	N/A	N/A	N/A
151-199mm	N/A	N/A	N/A	N/A	N/A	N/A
200-249mm	N/A	N/A	N/A	N/A	N/A	N/A
250-299mm	N/A	N/A	N/A	N/A	N/A	N/A
>300mm	N/A	N/A	N/A	N/A	N/A	N/A

Volumetric charges	Full (Foul, Surface Water Drainage, and Highway Drainage)	Abated	Foul only	Highway drainage only	Surface water drainage only	Surface Water Drainage and Highway Drainage
< 0.5 MI pa	N/A	N/A	1.2620	N/A	N/A	N/A
0.5-5 MI pa	N/A	N/A	1.2620	N/A	N/A	N/A
i-20 MI pa	N/A	N/A	1.2620	N/A	N/A	N/A
0-50Ml pa	N/A	N/A	1.2620	N/A	N/A	N/A
0-100Ml pa	N/A	N/A	1.2241	N/A	N/A	N/A
00-250Ml pa	N/A	N/A	1.2241	N/A	N/A	N/A
250 MI pa	N/A	N/A	1.2241	N/A	N/A	N/A

Schedule for measured wholesale sewerage 2023/24



Volumetric charges – rising block (forecast volume shown vertically)					
Volumetric charges – rising block (forecast volume shown vertically)	<50 M I	50-100MI	100-250MI	>250MI	
50MI	N/A	N/A	N/A	N/A	
100MI	N/A	N/A	N/A	N/A	
150MI	N/A	N/A	N/A	N/A	
Volumetric charges – falling block (forecast volume shown vertically)	<50MI	50-100MI	100-250MI	>250MI	Separate standing charge
50MI	N/A	N/A	N/A	N/A	N/A
100MI	N/A	N/A	N/A	N/A	N/A
150MI	N/A	N/A	N/A	N/A	N/A

Abated falling block

Volumetric charges – falling block (forecast volume shown vertically)		Rate of individual rising blocks shown horizontally							
		<50 M I	50-100MI	100-250MI	>250MI				
50MI		N/A	N/A	N/A	N/A				
100MI		N/A	N/A	N/A	N/A				
150MI		N/A	N/A	N/A	N/A				

Sewerage Mogden (not trade effluent)

Standard Components - where non-traders are charged on waste strength									
Volumetric charges	R [p/m3]	V [p/m3]	B [p/m3]	S [p/m3]					
0-80Ml per annum	N/A	N/A	N/A	N/A					
>80Ml per annum	N/A	N/A	N/A	N/A					
Minimum Charge (£/annum)	N/A	N/A	N/A	N/A					
Resampling Charge	N/A	N/A	N/A	N/A					



Unmeasured wastewater (£ p.a.)									
Fixed charges	Foul only	Highway drainage only	Surface water drainage only	Foul and Highway Drainage	Surface Water Drainage and Highway Drainage	Full (Foul, Surface Water Drainage, and Highway Drainage)			
Minimum charge	N/A	N/A	N/A	N/A	N/A	N/A			
RV min< £50	N/A	N/A	N/A	N/A	N/A	N/A			
RV 50-1001	N/A	N/A	N/A	N/A	N/A	N/A			
RV £1,001 - £5,000	N/A	N/A	N/A	N/A	N/A	N/A			
RV £5,001 - £50,000	N/A	N/A	N/A	N/A	N/A	N/A			
RV >£50,000	N/A	N/A	N/A	N/A	N/A	N/A			
No / Zero RV	N/A	N/A	N/A	N/A	N/A	N/A			
		Soo hand charges on	See band charges on		See band charges on				
Assessed Tariff - Band 1	70.99	measured sheet See band charges on	measured sheet	N/A	measured sheet See band charges on	N/A			
Assessed Tariff - Band 2	212.96	measured sheet See band charges on	measured sheet	N/A	measured sheet See band charges on	N/A			
Assessed Tariff - Band 3	631.00			N/A		N/A			
	21/2	measured sheet	measured sheet	A1/A	measured sheet	A1/A			
Description assessed 4	N/A	N/A	N/A	N/A	N/A	N/A			
Description assessed 5	N/A	N/A	N/A	N/A	N/A	N/A			
General: 12/15 mm (0.5")	N/A	N/A	N/A	N/A	N/A	N/A			
General: 20/22 mm (0.75")	N/A	N/A	N/A	N/A	N/A	N/A			
General: 25/28 mm (1")	N/A	N/A	N/A	N/A	N/A	N/A			
General: 30/32/35mm (1.25")	N/A	N/A	N/A	N/A	N/A	N/A			
General: 40/42 mm (1.5")	N/A	N/A	N/A	N/A	N/A	N/A			
General: 50/54 mm (2")	N/A	N/A	N/A	N/A	N/A	N/A			
General: 65 mm (2.5")	N/A	N/A	N/A	N/A	N/A	N/A			
General: 75/80 mm (3")	N/A	N/A	N/A	N/A	N/A	N/A			
General: 100 mm (4")	N/A	N/A	N/A	N/A	N/A	N/A			
Assessed 12/15 mm (<=0.5")	N/A	N/A N/A	N/A N/A	N/A N/A	N/A N/A	N/A N/A			
Assessed 20/22 mm (0.75")	N/A	N/A	N/A	N/A	N/A	N/A			
Assessed 25/28 mm (1")	N/A	N/A	N/A	N/A	N/A	N/A			
Assessed 30/32/35 mm (1.25")	N/A	N/A	N/A	N/A	N/A	N/A			
Assessed 40/42 mm (1.5")	N/A	N/A	N/A	N/A	N/A	N/A			
Assessed 50/54 mm (2")	N/A	N/A	N/A	N/A	N/A	N/A			
Assessed 65 mm (2.5")	N/A	N/A	N/A	N/A	N/A	N/A			
Assessed 75/80 mm (3")	N/A	N/A	N/A	N/A	N/A	N/A			
Assessed 75/80 mm (3") Assessed 100 mm (4")	N/A	N/A	N/A	N/A N/A	N/A N/A	N/A N/A			
	N/A		N/A						
	N/A	N/A	N/A		N/A Surface Water Drainage and	N/A Full (Foul, Surface Water Drainage, and			
Assessed 100 mm (4") Variable charges	N/A Unmeasur Foul only	N/A ed wastewater (£ per ur Highway drainage only	N/A nit) Surface water drainage only	N/A Foul and Highway Drainage	N/A Surface Water Drainage and Highway Drainage	N/A Full (Foul, Surface Water Drainage, and Highway Drainage)			
Assessed 100 mm (4") Variable charges Per poundage of RV	N/A Unmeasur Foul only N/A	N/A ed wastewater (£ per ur Highway drainage only N/A	N/A Surface water drainage only N/A	N/A Foul and Highway Drainage N/A	N/A Surface Water Drainage and Highway Drainage N/A	N/A Full (Foul, Surface Water Drainage, and Highway Drainage) N/A			
Assessed 100 mm (4") Variable charges Per poundage of RV RV min< £50	N/A Unmeasur Foul only N/A N/A	N/A ed wastewater (£ per ur Highway drainage only N/A N/A	N/A Surface water drainage only N/A N/A	N/A Foul and Highway Drainage N/A N/A	N/A Surface Water Drainage and Highway Drainage N/A N/A	N/A Full (Foul, Surface Water Drainage, and Highway Drainage) N/A N/A			
Assessed 100 mm (4") Variable charges Per poundage of RV RV min< £50 RV 50-1001	N/A Unmeasur Foul only N/A N/A N/A	N/A ed wastewater (£ per ur Highway drainage only N/A N/A N/A	N/A Surface water drainage only N/A N/A N/A	N/A Foul and Highway Drainage N/A N/A N/A	N/A Surface Water Drainage and Highway Drainage N/A N/A N/A	N/A Full (Foul, Surface Water Drainage, and Highway Drainage) N/A N/A N/A			
Assessed 100 mm (4") Variable charges Per poundage of RV RV mins £50 RV 50-1001 RV £1,001 - £5,000	N/A Unmeasur Foul only N/A N/A N/A N/A	N/A ed wastewater (£ per ur Highway drainage only N/A N/A N/A N/A	N/A Surface water drainage only N/A N/A N/A N/A	N/A Foul and Highway Drainage N/A N/A N/A N/A	N/A Surface Water Drainage and Highway Drainage N/A N/A N/A N/A	N/A Full (Foul, Surface Water Drainage, and Highway Drainage) N/A N/A N/A N/A			
Assessed 100 mm (4") Variable charges Per poundage of RV RV min< £50 RV 50-1001 RV £1,001 - £5,000 RV £5,001 - £50,000	N/A Unmeasur Foul only N/A N/A N/A N/A N/A	N/A ed wastewater (£ per ur Highway drainage only N/A N/A N/A N/A N/A	N/A Surface water drainage only N/A N/A N/A N/A N/A N/A N/A	N/A Foul and Highway Drainage N/A N/A N/A N/A N/A N/A	N/A Surface Water Drainage and Highway Drainage N/A N/A N/A N/A N/A N/A	N/A Full (Foul, Surface Water Drainage, and Highway Drainage) N/A N/A N/A N/A N/A			
Assessed 100 mm (4") Variable charges Per poundage of RV RV min< £50 RV 50-1001 RV £1,001 - £5,000 RV £5,001 - £50,000 RV >£50,000	N/A Unmeasur Foul only N/A N/A N/A N/A N/A	N/A ed wastewater (£ per ur Highway drainage only N/A N/A N/A N/A N/A N/A N/A	Surface water drainage only N/A N/A N/A N/A N/A N/A	N/A Foul and Highway Drainage N/A N/A N/A N/A N/A N/A N/A N/A N/A	N/A Surface Water Drainage and Highway Drainage N/A N/A N/A N/A N/A N/A N/A N/A	N/A Full (Foul, Surface Water Drainage, and Highway Drainage) N/A N/A N/A N/A N/A N/A N/A			
Assessed 100 mm (4") Variable charges Per poundage of RV RV min< £50 RV 50-1001 RV £1,001 - £5,000 RV £5,001 - £50,000	N/A Unmeasur Foul only N/A N/A N/A N/A N/A	N/A ed wastewater (£ per ur Highway drainage only N/A N/A N/A N/A N/A	N/A Surface water drainage only N/A N/A N/A N/A N/A N/A N/A	N/A Foul and Highway Drainage N/A N/A N/A N/A N/A N/A	N/A Surface Water Drainage and Highway Drainage N/A N/A N/A N/A N/A N/A	N/A Full (Foul, Surface Water Drainage, and Highway Drainage) N/A N/A N/A N/A N/A			
Assessed 100 mm (4") Variable charges Per poundage of RV RV min< £50 RV 50-1001 RV £1,001 - £5,000 RV £5,001 - £50,000 RV >£50,000	N/A Unmeasur Foul only N/A N/A N/A N/A N/A	N/A ed wastewater (£ per ur Highway drainage only N/A N/A N/A N/A N/A N/A N/A	Surface water drainage only N/A N/A N/A N/A N/A N/A	N/A Foul and Highway Drainage N/A N/A N/A N/A N/A N/A N/A N/A N/A	N/A Surface Water Drainage and Highway Drainage N/A N/A N/A N/A N/A N/A N/A N/A	N/A Full (Foul, Surface Water Drainage, and Highway Drainage) N/A N/A N/A N/A N/A N/A N/A			
Assessed 100 mm (4") Variable charges Per poundage of RV RV min< £50 RV 50-1001 RV £1,001 - £5,000 RV £5,001 - £50,000 RV ≤50,000 Description 1	N/A Unmeasur Foul only N/A N/A N/A N/A N/A N/A N/A	N/A ed wastewater (£ per ur Highway drainage only N/A N/A N/A N/A N/A N/A N/A N/A N/A N/	N/A Surface water drainage only N/A N/A N/A N/A N/A N/A N/A N/	N/A Foul and Highway Drainage N/A N/A N/A N/A N/A N/A N/A N/A N/A N/	N/A Surface Water Drainage and Highway Drainage N/A	N/A Full (Foul, Surface Water Drainage, and Highway Drainage) N/A N/A N/A N/A N/A N/A N/A N/A N/A N/			
Assessed 100 mm (4") Variable charges Per poundage of RV RV min< £50 RV 50-1001 RV £1,001 - £5,000 RV £5,001 - £50,000 RV £50,000 Description 1 Description 2	N/A Unmeasur Foul only N/A N/A N/A N/A N/A N/A N/A N/A N/A N/	N/A ed wastewater (£ per ur Highway drainage only N/A N/A N/A N/A N/A N/A N/A N/A N/A N/	N/A Surface water drainage only N/A N/A N/A N/A N/A N/A N/A N/A N/A N/	N/A Foul and Highway Drainage N/A N/A N/A N/A N/A N/A N/A N/A N/A N/	N/A Surface Water Drainage and Highway Drainage N/A	N/A Full (Foul, Surface Water Drainage, and Highway Drainage) N/A N/A N/A N/A N/A N/A N/A N/A N/A N/			
Assessed 100 mm (4*) Variable charges Per poundage of RV RV min< £50 RV 50-1001 RV £1,001 - £5,000 RV £5,001 - £50,000 RV ≤5,001 - £50,000 Description 1 Description 2 Description 3 Description 4	N/A Unmeasur Foul only N/A N/A N/A N/A N/A N/A N/A N/A N/A N/	N/A ed wastewater (£ per ur Highway drainage only N/A N/A N/A N/A N/A N/A N/A N/A N/A N/	Surface water drainage only N/A N/A N/A N/A N/A N/A N/A N/A N/A N/	Foul and Highway Drainage N/A N/A N/A N/A N/A N/A N/A N/A N/A N/	Surface Water Drainage and Highway Drainage N/A	N/A Full (Foul, Surface Water Drainage, and Highway Drainage) N/A N/A N/A N/A N/A N/A N/A N/A N/A N/			
Assessed 100 mm (4") Variable charges Per poundage of RV RV min< £50 RV 50-1001 RV £1,001 - £5,000 RV £5,001 - £50,000 RV £50,000 Description 1 Description 2 Description 3 Description 4 Description 5	N/A Unmeasur Foul only N/A N/A N/A N/A N/A N/A N/A N/A N/A N/	N/A ed wastewater (£ per ur Highway drainage only N/A N/A N/A N/A N/A N/A N/A N/A N/A N/	N/A Surface water drainage only N/A N/A N/A N/A N/A N/A N/A N/A N/A N/	N/A Foul and Highway Drainage N/A N/A N/A N/A N/A N/A N/A N/A N/A N/	N/A Surface Water Drainage and Highway Drainage N/A	N/A Full (Foul, Surface Water Drainage, and Highway Drainage) N/A N/A N/A N/A N/A N/A N/A N/A N/A N/			
Assessed 100 mm (4*) Variable charges Per poundage of RV RV min< £50 RV 50-1001 RV £1,001 - £5,000 RV £5,001 - £5,000 RV >£50,000 Description 1 Description 2 Description 3 Description 4 Description 5 Description 6	N/A Unmeasur Foul only N/A N/A N/A N/A N/A N/A N/A N/A N/A N/	N/A ed wastewater (£ per ur Highway drainage only N/A N/A N/A N/A N/A N/A N/A N/A N/A N/	Surface water drainage only N/A N/A N/A N/A N/A N/A N/A N/A N/A N/	N/A Foul and Highway Drainage N/A N/A N/A N/A N/A N/A N/A N/A N/A N/	N/A Surface Water Drainage and Highway Drainage N/A N/A N/A N/A N/A N/A N/A N/A N/A N/	N/A Full (Foul, Surface Water Drainage, and Highway Drainage) N/A N/A N/A N/A N/A N/A N/A N/A N/A N/			
Assessed 100 mm (4") Variable charges Per poundage of RV RV min< £50 RV 50-1001 RV £1,001 - £5,000 RV £5,001 - £50,000 RV 55,001 - £50,000 Description 1 Description 2 Description 3 Description 4 Description 5 Description 5 Description 6 Description 7	N/A Unmeasur Foul only N/A N/A N/A N/A N/A N/A N/A N/A N/A N/	N/A ed wastewater (£ per ur Highway drainage only N/A N/A N/A N/A N/A N/A N/A N/A N/A N/	Surface water drainage only N/A N/A N/A N/A N/A N/A N/A N/A N/A N/	N/A Foul and Highway Drainage N/A N/A N/A N/A N/A N/A N/A N/A N/A N/	N/A Surface Water Drainage and Highway Drainage N/A N/A N/A N/A N/A N/A N/A N/A N/A N/	N/A Full (Foul, Surface Water Drainage, and Highway Drainage) N/A N/A N/A N/A N/A N/A N/A N/A N/A N/			
Assessed 100 mm (4") Variable charges Per poundage of RV RV min< £50 RV 50-1001 RV £1,001 - £5,000 RV £5,001 - £50,000 RV £5,001 - £50,000 Description 1 Description 2 Description 3 Description 4 Description 5 Description 6 Description 7 Description 7 Description 8	N/A Unmeasur Foul only N/A N/A N/A N/A N/A N/A N/A N/A N/A N/	N/A ed wastewater (£ per ur Highway drainage only N/A N/A N/A N/A N/A N/A N/A N/A N/A N/	N/A Surface water drainage only N/A N/A N/A N/A N/A N/A N/A N/	N/A Foul and Highway Drainage N/A N/A N/A N/A N/A N/A N/A N/A N/A N/	N/A Surface Water Drainage and Highway Drainage N/A	N/A Full (Foul, Surface Water Drainage, and Highway Drainage) N/A N/A N/A N/A N/A N/A N/A N/A N/A N/			
Assessed 100 mm (4*) Variable charges Per poundage of RV RV min< £50 RV 50-1001 RV £1,001 - £5,000 RV £5,001 - £5,000 RV >£50,000 Description 1 Description 2 Description 3 Description 4 Description 5 Description 6 Description 7 Description 7 Description 8 Description 9	N/A Unmeasur Foul only N/A N/A N/A N/A N/A N/A N/A N/A N/A N/	N/A ed wastewater (£ per ur Highway drainage only N/A N/A N/A N/A N/A N/A N/A N/A N/A N/	Surface water drainage only N/A N/A N/A N/A N/A N/A N/A N/A N/A N/	N/A Foul and Highway Drainage N/A N/A N/A N/A N/A N/A N/A N/A N/A N/	N/A Surface Water Drainage and Highway Drainage N/A N/A N/A N/A N/A N/A N/A N/A N/A N/	N/A Full (Foul, Surface Water Drainage, and Highway Drainage) N/A N/A N/A N/A N/A N/A N/A N/A N/A N/			
Assessed 100 mm (4") Variable charges Per poundage of RV RV min< £50 RV 50-1001 RV £1,001 - £5,000 RV £5,001 - £50,000 RV £5,001 - £50,000 Description 1 Description 2 Description 3 Description 4 Description 5 Description 6 Description 7 Description 7 Description 8	N/A Unmeasur Foul only N/A N/A N/A N/A N/A N/A N/A N/A N/A N/	N/A ed wastewater (£ per ur Highway drainage only N/A N/A N/A N/A N/A N/A N/A N/A N/A N/	Surface water drainage only N/A N/A N/A N/A N/A N/A N/A N/A N/A N/	N/A Foul and Highway Drainage N/A N/A N/A N/A N/A N/A N/A N/A N/A N/	N/A Surface Water Drainage and Highway Drainage N/A	N/A Full (Foul, Surface Water Drainage, and Highway Drainage) N/A N/A N/A N/A N/A N/A N/A N/A N/A N/			
Assessed 100 mm (4*) Variable charges Per poundage of RV RV min< £50 RV 50-1001 RV £1,001 - £5,000 RV £5,001 - £5,000 RV >£50,000 Description 1 Description 2 Description 3 Description 4 Description 5 Description 6 Description 7 Description 7 Description 8 Description 9	N/A Unmeasur Foul only N/A N/A N/A N/A N/A N/A N/A N/A N/A N/	N/A ed wastewater (£ per ur Highway drainage only N/A N/A N/A N/A N/A N/A N/A N/A N/A N/	Surface water drainage only N/A N/A N/A N/A N/A N/A N/A N/A N/A N/	N/A Foul and Highway Drainage N/A N/A N/A N/A N/A N/A N/A N/A N/A N/	N/A Surface Water Drainage and Highway Drainage N/A N/A N/A N/A N/A N/A N/A N/A N/A N/	N/A Full (Foul, Surface Water Drainage, and Highway Drainage) N/A N/A N/A N/A N/A N/A N/A N/A N/A N/			
Assessed 100 mm (4*) Variable charges Per poundage of RV RV min< £50 RV 50-1001 RV £1,001 - £5,000 RV £5,001 - £5,000 RV >£50,000 Description 1 Description 2 Description 2 Description 4 Description 5 Description 6 Description 7 Description 8 Description 9 Description 9 Description 10 Other charges	N/A Unmeasur Foul only N/A N/A N/A N/A N/A N/A N/A N/A N/A N/	N/A ed wastewater (£ per ur Highway drainage only N/A N/A N/A N/A N/A N/A N/A N/A N/A N/	Surface water drainage only N/A N/A N/A N/A N/A N/A N/A N/A N/A N/	Foul and Highway Drainage N/A N/A N/A N/A N/A N/A N/A N/A N/A N/	Surface Water Drainage and Highway Drainage N/A	N/A Full (Foul, Surface Water Drainage, and Highway Drainage) N/A N/A N/A N/A N/A N/A N/A N/A N/A N/			
Assessed 100 mm (4*) Variable charges Per poundage of RV RV min< £50 RV 50-1001 RV £1,001 - £5,000 RV £5,001 - £5,000 RV £5,001 - £50,000 Description 1 Description 2 Description 3 Description 4 Description 5 Description 6 Description 7 Description 7 Description 8 Description 9 Description 10 Other charges	N/A Unmeasur Foul only N/A N/A N/A N/A N/A N/A N/A N/A N/A N/	N/A ed wastewater (£ per ur Highway drainage only N/A N/A N/A N/A N/A N/A N/A N/A N/A N/	Surface water drainage only N/A N/A N/A N/A N/A N/A N/A N/A N/A N/	Foul and Highway Drainage N/A N/A N/A N/A N/A N/A N/A N/A N/A N/	Surface Water Drainage and Highway Drainage N/A N/A N/A N/A N/A N/A N/A N/A N/A N/	N/A Full (Foul, Surface Water Drainage, and Highway Drainage) N/A N/A N/A N/A N/A N/A N/A N/			
Assessed 100 mm (4*) Variable charges Per poundage of RV RV min< £50 RV 50-1001 RV £1,001 - £5,000 RV £5,001 - £50,000 RV £5,001 - £50,000 Description 1 Description 2 Description 3 Description 4 Description 5 Description 6 Description 7 Description 8 Description 9 Description 10 Other charges Single lock-up garage General access to supplies: per employee charge	N/A Unmeasur Foul only N/A N/A N/A N/A N/A N/A N/A N/A N/A N/	N/A ed wastewater (£ per ur Highway drainage only N/A N/A N/A N/A N/A N/A N/A N/A N/A N/	Surface water drainage only N/A N/A N/A N/A N/A N/A N/A N/A N/A N/	N/A Foul and Highway Drainage N/A N/A N/A N/A N/A N/A N/A N/A N/A N/	N/A Surface Water Drainage and Highway Drainage N/A	N/A Full (Foul, Surface Water Drainage, and Highway Drainage) N/A N/A N/A N/A N/A N/A N/A N/A N/A N/			
Assessed 100 mm (4*) Variable charges Per poundage of RV RV min< £50 RV 50-1001 RV £1,001 - £5,000 RV £5,001 - £5,000 RV £5,001 - £50,000 Description 1 Description 2 Description 2 Description 3 Description 4 Description 5 Description 6 Description 7 Description 8 Description 8 Description 9 Description 10 Other charges Single lock-up garage General access to supplies: per employee charge Car park	N/A Unmeasur Foul only N/A N/A N/A N/A N/A N/A N/A N/A N/A N/	N/A ed wastewater (£ per ur Highway drainage only N/A N/A N/A N/A N/A N/A N/A N/A N/A N/	Surface water drainage only N/A N/A N/A N/A N/A N/A N/A N/A N/A N/	Foul and Highway Drainage N/A N/A N/A N/A N/A N/A N/A N/A N/A N/	Surface Water Drainage and Highway Drainage N/A N/A N/A N/A N/A N/A N/A N/A N/A N/	N/A Full (Foul, Surface Water Drainage, and Highway Drainage) N/A N/A N/A N/A N/A N/A N/A N/A N/A N/			
Assessed 100 mm (4*) Variable charges Per poundage of RV RV min< £50 RV 50-1001 RV £1,001 - £5,000 RV £5,001 - £50,000 RV £5,001 - £50,000 Description 1 Description 2 Description 3 Description 4 Description 5 Description 6 Description 7 Description 8 Description 9 Description 9 Description 10 Other charges	N/A Unmeasur Foul only N/A N/A N/A N/A N/A N/A N/A N/A N/A N/	N/A ed wastewater (£ per ur Highway drainage only N/A N/A N/A N/A N/A N/A N/A N/A N/A N/	Surface water drainage only N/A N/A N/A N/A N/A N/A N/A N/A N/A N/	Foul and Highway Drainage N/A N/A N/A N/A N/A N/A N/A N/A N/A N/	Surface Water Drainage and Highway Drainage N/A N/A N/A N/A N/A N/A N/A N/A N/A N/	N/A Full (Foul, Surface Water Drainage, and Highway Drainage) N/A N/A N/A N/A N/A N/A N/A N/			
Assessed 100 mm (4") Variable charges Per poundage of RV RV min< £50 RV 50-1001 RV £1,001 - £5,000 RV £5,001 - £50,000 RV £5,001 - £50,000 Description 1 Description 2 Description 3 Description 4 Description 5 Description 6 Description 7 Description 9 Description 9 Description 10 Other charges Single lock-up garage General access to supplies: per employee charge Car park Place of worship Other - description 1	N/A Unmeasur Foul only N/A N/A N/A N/A N/A N/A N/A N/A N/A N/	N/A ed wastewater (£ per ur Highway drainage only N/A N/A N/A N/A N/A N/A N/A N/A N/A N/	Surface water drainage only N/A N/A N/A N/A N/A N/A N/A N/A N/A N/	Foul and Highway Drainage N/A N/A N/A N/A N/A N/A N/A N/A N/A N/	N/A Surface Water Drainage and Highway Drainage N/A N/A N/A N/A N/A N/A N/A N/A N/A N/	N/A Full (Foul, Surface Water Drainage) N/A			
Assessed 100 mm (4*) Variable charges Per poundage of RV RV min< £50 RV 50-1001 RV £1,001 - £5,000 RV £5,001 - £50,000 RV £5,001 - £50,000 Description 1 Description 2 Description 3 Description 4 Description 5 Description 6 Description 7 Description 8 Description 9 Description 9 Description 10 Other charges	N/A Unmeasur Foul only N/A N/A N/A N/A N/A N/A N/A N/A N/A N/	N/A ed wastewater (£ per ur Highway drainage only N/A N/A N/A N/A N/A N/A N/A N/A N/A N/	Surface water drainage only N/A N/A N/A N/A N/A N/A N/A N/A N/A N/	Foul and Highway Drainage N/A N/A N/A N/A N/A N/A N/A N/A N/A N/	Surface Water Drainage and Highway Drainage N/A N/A N/A N/A N/A N/A N/A N/A N/A N/	N/A Full (Foul, Surface Water Drainage, and Highway Drainage) N/A N/A N/A N/A N/A N/A N/A N/			

Note 1 : Properties charged on the Assessed Tariff are charged an assessed band for their foul charges, as shown in the foul only column. Surface water and highway drainage are charged on the same basis as the measured tariffs (see the measured sheet).

Trade effluent 2023/24



Standard components	<0.5 MI	0.5-5MI	5-25MI	25-50MI	50-100MI	100-250MI	>250 M I	Other large user charge
R = reception and conveyance charge [p/m³]	0.4860	0.4860	0.4860	0.4860	0.4860	0.4860	0.4860	0.4860
V = primary treatment (volumetric) charge [p/m³]	0.2382	0.2382	0.2382	0.2382	0.2382	0.2382	0.2382	0.2382
By = additional volume charge if there is biological treatment [p/m³]	0.1320	0.1320	0.1320	0.1320	0.1320	0.1320	0.1320	0.1320
M = treatment and disposal charge where effluent goes to sea outfall [p/m³]	N/A	N/A	N/A	N/A	N/A	N/A	N/A	N/A
B = biological oxidation of settled sewage charge [p/kg]	0.6007	0.6007	0.6007	0.6007	0.6007	0.6007	0.6007	0.6007
S = treatment and disposal of primary sewage sludge charge [p/kg]	0.8671	0.8671	0.8671	0.8671	0.8671	0.8671	0.8671	0.8671
(V + Bv) = primary treatment with biological treatment [p/m3] (if V and Bv are zero above)	N/A	N/A	N/A	N/A	N/A	N/A	N/A	N/A
Os = Chemical oxygen demand (COD) of crude sewage one hour quiescent settlement	280	280	280	280	280	280	280	280
Ss = total suspended solids of crude sewage [mg/litre]	140	140	140	140	140	140	140	140
Ot = Chemical oxygen demand (COD) of effluent after one hour quiescent settlement at ph 7	Customer specific							
St = total suspended solids of effluent at ph 7 [mg/litre]				Custome	specific			

Where charge per m3 of effluent = R + [(V + Bv) or M] + B(Ot/Os) + S(St/Ss)

Alternative structure:

Fixed charges (£ p.a.)	<0.5 MI	0.5-5 M I	5-25MI	25-50MI	50-100 M I	100-250MI	>250MI	Other large user charge
Standing charge	N/A	N/A	N/A	N/A	N/A	N/A	N/A	N/A
Minimum charge	600.24	600.24	600.24	600.24	600.24	600.24	600.24	600.24
Sampling charge description 1	N/A	N/A	N/A	N/A	N/A	N/A	N/A	N/A
Sampling charge description 2	N/A	N/A	N/A	N/A	N/A	N/A	N/A	N/A
Sampling charge description 3	N/A	N/A	N/A	N/A	N/A	N/A	N/A	N/A
Sampling charge description 4	N/A	N/A	N/A	N/A	N/A	N/A	N/A	N/A
Sampling charge description 5	N/A	N/A	N/A	N/A	N/A	N/A	N/A	N/A
Sampling charge description 6	N/A	N/A	N/A	N/A	N/A	N/A	N/A	N/A
Other (£ p.a.)	<0.5 MI	0.5-5 M I	5-25MI	25-50MI	50-100 M I	100-250MI	>250MI	Other large user charge
Other - description 1	N/A	N/A	N/A	N/A	N/A	N/A	N/A	N/A
Other - description 2	N/A	N/A	N/A	N/A	N/A	N/A	N/A	N/A
Other - description 3	N/A	N/A	N/A	N/A	N/A	N/A	N/A	N/A
Other - description 4	N/A	N/A	N/A	N/A	N/A	N/A	N/A	N/A
Other - description 5	N/A	N/A	N/A	N/A	N/A	N/A	N/A	N/A

Volumetric charges (forecast volume shown vertically)	R [p/m3]	V [p/m3]	B [p/m3]	S [p/m3]
0-80Ml per annum	N/A	N/A	N/A	N/A
>80Ml per annum	N/A	N/A	N/A	N/A
Other	p/m3			
Laundrettes	N/A			
Car washes	N/A			
Dry cleaners	N/A			
Commercial swimming pools	N/A			
Other - description 1	N/A			
Other - description 2	N/A			
Other - description 3	N/A			
Other - description 4	N/A			
Other - description 5	N/A			

Company comments

Refer to Statement of Significant Changes to Charges for ammonia charge information. The proposed value of this is 1.8021/m3

Schedule for measured wholesale water supply 2023/24

Standard charges

Measured water	
Standing charges	£ per meter per
Standing charges	annum
<15mm	21.10
15mm	21.10
16-19mm	21.10
20mm	21.10
21mm	21.10
22mm	21.10
23-24mm	21.10
25mm	35.20
26-28mm	35.20
29-30mm	35.20
31-35mm	35.20
36-40mm	52.80
41-42mm	70.33
43-49mm	70.33
50mm	175.83
51-54mm	175.83
55-64mm	175.83
65mm	527.50
66-79mm	527.50
80mm	527.50
81-99mm	527.50
100mm	527.50
101-199mm	527.50
200mm	527.50
201mm and above <40mm inferential	527.50 N/A
40-50mm inferential	N/A N/A
50-79mm inferential	N/A N/A
80mm inferential	N/A N/A
81-100mm inferential	N/A N/A
>100minferential	N/A N/A
Farm troughs	N/A N/A
Other applicable fixed charges	£ p.a.
Up to 0.5 MI pa	2. p.a. 0.00
0.5-1 MI pa	0.00
1-5 MI pa	0.00
5-10Ml pa	0.00
10-15Ml pa	0.00
15-20Ml pa	0.00
20-25Ml pa	603.90
25-50 MI pa	603.90
50-100 MI pa	5,877.96
100-150 MI pa	5,877.96
150-175 MI pa	5,877.96
175-180 MI pa	26,966.88
180-250 MI pa	26,966.88
250-500 MI pa	26,966.88
500-750 MI pa	26,966.88
750-1,000 MI pa	26,966.88
Over 1,000 MI pa	26,966.88
Optional Measured service charge falling block tariffs	N/A



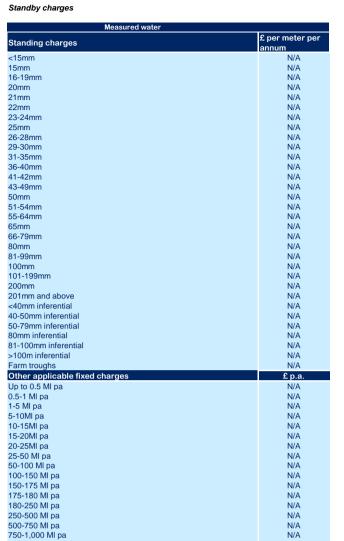
Standard charges company comments
Our meter charges are determined in the following ranges:
0-24 mm
25-34 mm
35-39 mm
40-49 mm
50-64 mm
65+ mm

Optional Measured service charge failing block fariffs	N/A								
The below table relates to forecast annual usage - it is not a risir	ig block tariff								
Volumetric charges per m ³ – fixed band	Apr	May	Jun-Aug	Sep	Oct-Mar				
Up to 0.5 MI pa	1.5064	1.5064	1.5064	1.5064	1.5064				
0.5-1 MI pa	1.5064	1.5064	1.5064	1.5064	1.5064				
1-3 MI pa	1.5064	1.5064	1.5064	1.5064	1.5064				
3-5 MI pa	1.5064	1.5064	1.5064	1.5064	1.5064				
5-10Ml pa	1.5064	1.5064	1.5064	1.5064	1.5064				
10-15Ml pa	1.5064	1.5064	1.5064	1.5064	1.5064				
15-20Ml pa	1.5064	1.5064	1.5064	1.5064	1.5064				
20-25 MI pa	1.4763	1.4763	1.4763	1.4763	1.4763				
25-50 MI pa	1.4763	1.4763	1.4763	1.4763	1.4763				
50-100 MI pa	1.3708	1.3708	1.3708	1.3708	1.3708				
100-150 MI pa	1.3708	1.3708	1.3708	1.3708	1.3708				
150-175 MI pa	1.3708	1.3708	1.3708	1.3708	1.3708				
175-180 MI pa	1.2503	1.2503	1.2503	1.2503	1.2503				
180-250Ml pa	1.2503	1.2503	1.2503	1.2503	1.2503				
250-500 MI pa	1.2503	1.2503	1.2503	1.2503	1.2503				
500-750 MI pa	1.2503	1.2503	1.2503	1.2503	1.2503				
750-1,000 MI pa	1.2503	1.2503	1.2503	1.2503	1.2503				
1,000-2,500 MI pa	1.2503	1.2503	1.2503	1.2503	1.2503				
2,500 - 3,000 MI pa	1.2503	1.2503	1.2503	1.2503	1.2503				
Over 3,000 MI pa	1.2503	1.2503	1.2503	1.2503	1.2503				
Volumetric charges per m ³ - rising block tariff (forecast volume	e Rate of individual rising blocks shown horizontally								

snown vertically)	U-ZUIVII	20-50WII	5U-1UUIVII	100-1501011	15U-25UWII	250-3,000WII	Over 3,000 Mil
50MI	N/A	N/A	N/A	N/A	N/A	N/A	N/A
100MI	N/A	N/A	N/A	N/A	N/A	N/A	N/A
150MI+	N/A	N/A	N/A	N/A	N/A	N/A	N/A
Volumetric charges per m ³ – falling block tariff (forecast			Rate of individua	al falling blocks sh	own horizontally		
volume shown vertically)	0-20MI	20-50MI	50-100MI	100-150MI	150-250MI	250-3,000MI	Over 3,000MI
<20MI	N/A	N/A	N/A	N/A	N/A	N/A	N/A
20-50MI	N/A	N/A	N/A	N/A	N/A	N/A	N/A
50-100MI	N/A	N/A	N/A	N/A	N/A	N/A	N/A
100-150MI	N/A	N/A	N/A	N/A	N/A	N/A	N/A
150-180MI	N/A	N/A	N/A	N/A	N/A	N/A	N/A
180-250Ml	N/A	N/A	N/A	N/A	N/A	N/A	N/A
250-750Ml	N/A	N/A	N/A	N/A	N/A	N/A	N/A
750-3,000MI	N/A	N/A	N/A	N/A	N/A	N/A	N/A
3,000Ml	N/A	N/A	N/A	N/A	N/A	N/A	N/A

Schedule for measured wholesale water supply 2023/24







Standby charges company comments
We do not have separate tariffs for this category.

750-1,000 ivii pa	IN/A				
Over 1,000 MI pa	N/A				
Optional Measured service charge falling block tariffs	N/A				
The below table relates to forecast annual usage - it is not a risir	ng block tariff				
Volumetric charges per m³ – fixed band	Apr	May	Jun-Aug	Sep	Oct-Mar
Up to 0.5 MI pa	N/A	N/A	N/A	N/A	N/A
0.5-1 MI pa	N/A	N/A	N/A	N/A	N/A
1-3 MI pa	N/A	N/A	N/A	N/A	N/A
3-5 MI pa	N/A	N/A	N/A	N/A	N/A
5-10Ml pa	N/A	N/A	N/A	N/A	N/A
10-15Ml pa	N/A	N/A	N/A	N/A	N/A
15-20Ml pa	N/A	N/A	N/A	N/A	N/A
20-25 MI pa	N/A	N/A	N/A	N/A	N/A
25-50 MI pa	N/A	N/A	N/A	N/A	N/A
50-100 MI pa	N/A	N/A	N/A	N/A	N/A
100-150 MI pa	N/A	N/A	N/A	N/A	N/A
150-175 MI pa	N/A	N/A	N/A	N/A	N/A
175-180 MI pa	N/A	N/A	N/A	N/A	N/A
180-250Ml pa	N/A	N/A	N/A	N/A	N/A
250-500 MI pa	N/A	N/A	N/A	N/A	N/A
500-750 MI pa	N/A	N/A	N/A	N/A	N/A
750-1,000 MI pa	N/A	N/A	N/A	N/A	N/A
1,000-2,500 MI pa	N/A	N/A	N/A	N/A	N/A
2,500 - 3,000 MI pa	N/A	N/A	N/A	N/A	N/A
Over 3,000 MI pa	N/A	N/A	N/A	N/A	N/A
Volumetric charges per m ³ – rising block tariff (forecast volume		-	Rate of individu	al rising blocks sh	own horizontally

Volumetric charges per m ³ – rising block tariff (forecast volume	Rate of individual rising blocks shown horizontally						
shown vertically)	0-20MI	20-50MI	50-100MI	100-150MI	150-250MI	250-3,000MI	Over 3,000MI
50MI	N/A	N/A	N/A	N/A	N/A	N/A	N/A
100MI	N/A	N/A	N/A	N/A	N/A	N/A	N/A
150MI+	N/A	N/A	N/A	N/A	N/A	N/A	N/A
Volumetric charges per m³ – falling block tariff (forecast	Rate of individual falling blocks shown horizontally						
volume shown vertically)	0-20MI	20-50MI	50-100MI	100-150MI	150-250MI	250-3,000MI	Over 3,000MI
<20Ml	N/A	N/A	N/A	N/A	N/A	N/A	N/A
20-50MI	N/A	N/A	N/A	N/A	N/A	N/A	N/A
50-100Ml	N/A	N/A	N/A	N/A	N/A	N/A	N/A
100-150MI	N/A	N/A	N/A	N/A	N/A	N/A	N/A
150-180MI	N/A	N/A	N/A	N/A	N/A	N/A	N/A
180-250MI	N/A	N/A	N/A	N/A	N/A	N/A	N/A
250-750MI	N/A	N/A	N/A	N/A	N/A	N/A	N/A
750-3,000MI	N/A	N/A	N/A	N/A	N/A	N/A	N/A
3,000MI	N/A	N/A	N/A	N/A	N/A	N/A	N/A

ESSEX & SUFFOLK WATER OPERATING REGION
Schedule for measured wholesale water supply 2023/24

Interruptible charges

Scriedule for	measured	wholesale	water	Supply	2023124



Measured water	
Standing charges	£ per meter per annum
<15mm	N/A
15mm	N/A
16-19mm	N/A
20mm	N/A
21mm	N/A
22mm	N/A
23-24mm	N/A
25mm	N/A
26-28mm	N/A
29-30mm	N/A
31-35mm	N/A
36-40mm	N/A
41-42mm	N/A
43-49mm	N/A
50mm	N/A
51-54mm	N/A
55-64mm	N/A
65mm	N/A
66-79mm	N/A
80mm	N/A
81-99mm	N/A
100mm	N/A
101-199mm	N/A
200mm	N/A
201mm and above	N/A
<40mm inferential	N/A
40-50mm inferential	N/A
50-79mm inferential	N/A
30mm inferential	N/A
81-100mm inferential	N/A
>100m inferential	N/A
Farm troughs	N/A
Other applicable fixed charges	£ p.a.
Up to 0.5 MI pa	N/A
	N/A N/A
0.5-1 MI pa 1-5 MI pa	N/A N/A
1-5 MI pa 5-10MI pa	N/A N/A
10-15MI pa	N/A
	N/A
15-20Ml pa	N/A N/A
20-25Ml pa	N/A N/A
25-50 MI pa	N/A N/A
50-100 MI pa	
100-150 MI pa	N/A
150-175 MI pa	N/A
175-180 MI pa	N/A
180-250 MI pa	N/A
250-500 MI pa	N/A
500-750 MI pa	N/A
750-1,000 MI pa	N/A
Over 1,000 MI pa	N/A
Optional Measured service charge falling block	

Interruptible charges company comments We do not have separate tariffs for this category.

The below table relates to forecast annual usage - it is not a rising block tariff								
Volumetric charges per m ³ – fixed band	Apr	May	Jun-Aug	Sep	Oct-Mar			
Up to 0.5 MI pa	N/A	N/A	N/A	N/A	N/A			
0.5-1 MI pa	N/A	N/A	N/A	N/A	N/A			
1-3 MI pa	N/A	N/A	N/A	N/A	N/A			
3-5 MI pa	N/A	N/A	N/A	N/A	N/A			
5-10MI pa	N/A	N/A	N/A	N/A	N/A			
10-15Ml pa	N/A	N/A	N/A	N/A	N/A			
15-20Ml pa	N/A	N/A	N/A	N/A	N/A			
20-25 MI pa	N/A	N/A	N/A	N/A	N/A			
25-50 MI pa	N/A	N/A	N/A	N/A	N/A			
50-100 MI pa	N/A	N/A	N/A	N/A	N/A			
100-150 MI pa	N/A	N/A	N/A	N/A	N/A			
150-175 MI pa	N/A	N/A	N/A	N/A	N/A			
175-180 MI pa	N/A	N/A	N/A	N/A	N/A			
180-250Ml pa	N/A	N/A	N/A	N/A	N/A			
250-500 MI pa	N/A	N/A	N/A	N/A	N/A			
500-750 MI pa	N/A	N/A	N/A	N/A	N/A			
750-1,000 MI pa	N/A	N/A	N/A	N/A	N/A			
1,000-2,500 MI pa	N/A	N/A	N/A	N/A	N/A			
2,500 - 3,000 MI pa	N/A	N/A	N/A	N/A	N/A			
Over 3,000 MI pa	N/A	N/A	N/A	N/A	N/A			
Volumetric charges per m ³ – rising block tariff (forecast	volume		Rate of individu	ial rising blocks sho	own horizontally			

Volumetrie charges per in Trong block tarm (foresast volume	unic						
shown vertically)	0-20MI	20-50MI	50-100MI	100-150MI	150-250MI	250-3,000MI	Over 3,000MI
50MI	N/A	N/A	N/A	N/A	N/A	N/A	N/A
100MI	N/A	N/A	N/A	N/A	N/A	N/A	N/A
150MI+	N/A	N/A	N/A	N/A	N/A	N/A	N/A
Volumetric charges per m ³ – falling block tariff (forecast			Rate of individua	al falling blocks sh	own horizontally		
volume shown vertically)	0-20MI	20-50MI	50-100MI	100-150MI	150-250MI	250-3,000MI	Over 3,000MI
<20MI	N/A	N/A	N/A	N/A	N/A	N/A	N/A
20-50MI	N/A	N/A	N/A	N/A	N/A	N/A	N/A
50-100MI	N/A	N/A	N/A	N/A	N/A	N/A	N/A
100-150MI	N/A	N/A	N/A	N/A	N/A	N/A	N/A
150-180MI	N/A	N/A	N/A	N/A	N/A	N/A	N/A
180-250MI	N/A	N/A	N/A	N/A	N/A	N/A	N/A
250-750Ml	N/A	N/A	N/A	N/A	N/A	N/A	N/A
750-3,000MI	N/A	N/A	N/A	N/A	N/A	N/A	N/A
3,000MI	N/A	N/A	N/A	N/A	N/A	N/A	N/A

Schedule for measured wholesale water supply 2023/24

Non-potable charges			
	Measured water		



Measured water		
Standing charges	£ per meter per	
	annum	
<15mm	N/A	
15mm	N/A	
16-19mm	N/A	
20mm	N/A	
21mm	N/A	
22mm	N/A	
23-24mm	N/A	
25mm	N/A	
26-28mm	N/A	
29-30mm	N/A	
31-35mm	N/A	
36-40mm	N/A	
41-42mm	N/A	
43-49mm	N/A	
50mm	N/A	
51-54mm	N/A	
55-64mm	N/A	
65mm	N/A	
66-79mm	N/A	
80mm	N/A	
81-99mm	N/A	
100mm	N/A	
101-199mm	N/A	
200mm	N/A	
201mm and above	N/A	
<40mm inferential	N/A	
40-50mm inferential	N/A	
50-79mm inferential	N/A	
80mm inferential	N/A	
81-100mm inferential	N/A	
>100m inferential	N/A	
Farm troughs	N/A	
Other applicable fixed charges	£p.a.	
Up to 0.5 MI pa	N/A	
0.5-1 MI pa	N/A	
1-5 MI pa	N/A	
5-10Ml pa	N/A	
10-15Ml pa	N/A	
15-20Ml pa	N/A	
20-25Ml pa	N/A	
25-50 MI pa	N/A	
50-100 MI pa	N/A	
100-150 MI pa	N/A	
150-175 MI pa	N/A	
175-180 MI pa	N/A	
180-250 MI pa	N/A	
250-500 MI pa	N/A	
500-750 MI pa	N/A	
750-1,000 MI pa	N/A N/A	
Over 1,000 MI pa	N/A	
Optional Measured service charge falling block tariffs	N/A N/A	
The below table relates to forecast annual usage - it is no		
Volumetric charges per m³ – fixed band	Apr	Mav
Up to 0.5 MI pa	N/A	N/A
0.5-1 MI pa	N/A	N/A
1-3 MI pa	N/A	N/A
3-5 MI na	N/Δ	NI/A

We do not provide non-potable water in the ESW region.

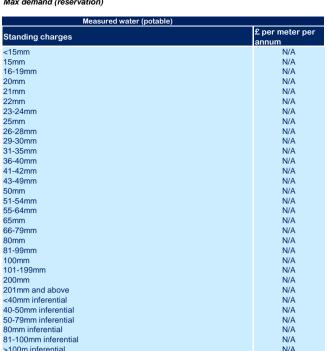
Optional Measured service charge falling block tariffs	N/A				
The below table relates to forecast annual usage - it is not a ri	sing block tariff				
Volumetric charges per m ³ – fixed band	Apr	May	Jun-Aug	Sep	Oct-Mar
Up to 0.5 MI pa	N/A	N/A	N/A	N/A	N/A
0.5-1 MI pa	N/A	N/A	N/A	N/A	N/A
1-3 MI pa	N/A	N/A	N/A	N/A	N/A
3-5 MI pa	N/A	N/A	N/A	N/A	N/A
5-10Ml pa	N/A	N/A	N/A	N/A	N/A
10-15Ml pa	N/A	N/A	N/A	N/A	N/A
15-20Ml pa	N/A	N/A	N/A	N/A	N/A
20-25 MI pa	N/A	N/A	N/A	N/A	N/A
25-50 MI pa	N/A	N/A	N/A	N/A	N/A
50-100 MI pa	N/A	N/A	N/A	N/A	N/A
100-150 MI pa	N/A	N/A	N/A	N/A	N/A
150-175 MI pa	N/A	N/A	N/A	N/A	N/A
175-180 MI pa	N/A	N/A	N/A	N/A	N/A
180-250Ml pa	N/A	N/A	N/A	N/A	N/A
250-500 MI pa	N/A	N/A	N/A	N/A	N/A
500-750 MI pa	N/A	N/A	N/A	N/A	N/A
750-1,000 MI pa	N/A	N/A	N/A	N/A	N/A
1,000-2,500 MI pa	N/A	N/A	N/A	N/A	N/A
2,500 - 3,000 MI pa	N/A	N/A	N/A	N/A	N/A
Over 3,000 MI pa	N/A	N/A	N/A	N/A	N/A
Volumetric charges per m ³ – rising block tariff (forecast volum	ie		Rate of individu	al rising blocks sh	own horizontally
shown vertically)	0-20MI	20-50MI	50-100MI	100-150MI	150-250MI

2,500 - 3,000 MI pa	N/A	N/A	N/A	N/A	N/A		
Over 3,000 MI pa	N/A	N/A	N/A	N/A	N/A		
Volumetric charges per m ³ – rising block tariff (forecast volume			Rate of individu	al rising blocks sho	own horizontally		
shown vertically)	0-20MI	20-50MI	50-100MI	100-150MI	150-250MI	250-3,000MI	Over 3,000MI
50MI	N/A	N/A	N/A	N/A	N/A	N/A	N/A
100MI	N/A	N/A	N/A	N/A	N/A	N/A	N/A
150MI+	N/A	N/A	N/A	N/A	N/A	N/A	N/A
Volumetric charges per m³ – falling block tariff (forecast			Rate of individua	al falling blocks sh	own horizontally		
volume shown vertically)	0-20MI	20-50MI	50-100MI	100-150MI	150-250MI	250-3,000MI	Over 3,000MI
<20MI	N/A	N/A	N/A	N/A	N/A	N/A	N/A
20-50Ml	N/A	N/A	N/A	N/A	N/A	N/A	N/A
50-100MI	N/A	N/A	N/A	N/A	N/A	N/A	N/A
100-150MI	N/A	N/A	N/A	N/A	N/A	N/A	N/A
150-180Ml	N/A	N/A	N/A	N/A	N/A	N/A	N/A
180-250MI	N/A	N/A	N/A	N/A	N/A	N/A	N/A
250-750MI	N/A	N/A	N/A	N/A	N/A	N/A	N/A
750-3,000MI	N/A	N/A	N/A	N/A	N/A	N/A	N/A
3,000MI	N/A	N/A	N/A	N/A	N/A	N/A	N/A

Schedule for measured wholesale water supply 2023/24

Max demand (reservation)

OCITE	uuic	101	illea	Jui	cu	WITCH	csaic	water	Supply	20201



>100m I	nerential	N/A
Farm tro	ughs	N/A
Other a	oplicable fixed charges	£ p.a.
Up to 0.5	i MI pa	N/A
0.5-1 MI	pa	N/A
1-5 MI p	a e e e e e e e e e e e e e e e e e e e	N/A
5-10MI p	a	N/A
10-15MI	pa	N/A
15-20MI	pa	N/A
20-25MI	pa	N/A
25-50 M	pa	N/A
50-100 I	II pa	N/A
100-150	MI pa	N/A
150-175	MI pa	N/A
175-180	MI pa	N/A
180-250	MI pa	N/A
250-500	MI pa	N/A
500-750	MI pa	N/A
750-1,00	0 MI pa	N/A
Over 1,0	00 MI pa	N/A
Optional	Measured service charge falling block tariffs	N/A
Th - 1 1		1 1 1 1 100



Max demand (reservation) charges company comments
wax demand (reservation) enarges company comments

The below table relates to forecast annual usage - it is not a rising block tariff							
Volumetric charges per m³ – fixed band	Apr	May	Jun-Aug	Sep	Oct-Mar		
Up to 0.5 MI pa	N/A	N/A	N/A	N/A	N/A		
0.5-1 MI pa	N/A	N/A	N/A	N/A	N/A		
1-3 MI pa	N/A	N/A	N/A	N/A	N/A		
3-5 MI pa	N/A	N/A	N/A	N/A	N/A		
5-10Ml pa	N/A	N/A	N/A	N/A	N/A		
10-15Ml pa	N/A	N/A	N/A	N/A	N/A		
15-20Ml pa	N/A	N/A	N/A	N/A	N/A		
20-25 MI pa	N/A	N/A	N/A	N/A	N/A		
25-50 MI pa	N/A	N/A	N/A	N/A	N/A		
50-100 MI pa	N/A	N/A	N/A	N/A	N/A		
100-150 MI pa	N/A	N/A	N/A	N/A	N/A		
150-175 MI pa	N/A	N/A	N/A	N/A	N/A		
175-180 MI pa	N/A	N/A	N/A	N/A	N/A		
180-250Ml pa	N/A	N/A	N/A	N/A	N/A		
250-500 MI pa	N/A	N/A	N/A	N/A	N/A		
500-750 MI pa	N/A	N/A	N/A	N/A	N/A		
750-1,000 MI pa	N/A	N/A	N/A	N/A	N/A		
1,000-2,500 MI pa	N/A	N/A	N/A	N/A	N/A		
2,500 - 3,000 MI pa	N/A	N/A	N/A	N/A	N/A		
Over 3,000 MI pa	N/A	N/A	N/A	N/A	N/A		
Volumetric charges per m ³ – rising block tariff (forecast v	olume		Rate of individu	al rising blocks sho	own horizontally		

shown vertically)	0-20MI	20-50MI	50-100MI	100-150MI	150-250MI	250-3,000MI	Over 3,000MI
50MI	N/A	N/A	N/A	N/A	N/A	N/A	N/A
100MI	N/A	N/A	N/A	N/A	N/A	N/A	N/A
150MI+	N/A	N/A	N/A	N/A	N/A	N/A	N/A
Volumetric charges per m³ – falling block tariff (forecast			Rate of individua	al falling blocks sho	own horizontally		
volume shown vertically)	0-20MI	20-50MI	50-100MI	100-150MI	150-250MI	250-3,000MI	Over 3,000MI
<20MI	N/A	N/A	N/A	N/A	N/A	N/A	N/A
20-50MI	N/A	N/A	N/A	N/A	N/A	N/A	N/A
50-100MI	N/A	N/A	N/A	N/A	N/A	N/A	N/A
100-150MI	N/A	N/A	N/A	N/A	N/A	N/A	N/A
150-180MI	N/A	N/A	N/A	N/A	N/A	N/A	N/A
180-250MI	N/A	N/A	N/A	N/A	N/A	N/A	N/A
250-750MI	N/A	N/A	N/A	N/A	N/A	N/A	N/A
750-3,000MI	N/A	N/A	N/A	N/A	N/A	N/A	N/A
3,000MI	N/A	N/A	N/A	N/A	N/A	N/A	N/A

Schedule for measured wholesale water supply 2023/24



Maximum daily demand charges	£ per m³ per day
10-25 MI pa	N/A
25MI-250MI	N/A
250MI-500MI	N/A
Over 500MI	N/A

Other applicable fixed charges (reservation tariff) – reservation fee	Apr-Sep	Oct-Mar
0.3MI peak monthly demand	N/A	N/A
0.4MI peak monthly demand	N/A	N/A
0.5MI peak monthly demand	N/A	N/A
0.6MI peak monthly demand	N/A	N/A
0.7MI peak monthly demand	N/A	N/A
0.8MI peak monthly demand	N/A	N/A
0.9MI peak monthly demand	N/A	N/A
1.0MI peak monthly demand	N/A	N/A
Each additional 0.1Ml peak monthly demand	N/A	N/A
Reservation charge for reserved capacity tariffs	N/A	N/A

Volumetric charges per m³ (reservation tariff)	Within reservation volume	In excess of reservation volume
Up to 350Ml pa	N/A	N/A
Over 350Ml pa	N/A	N/A

Schedule for measured wholesale water supply – unmeasured 2023/24

Unmeasured water	
Standing / fixed charge	£ Per annum
Minimum charge	N/A
RV min< £1,001	N/A
RV £1,001 - £5,000	N/A
RV £5,001 - £50,000	N/A
RV >£50,000	N/A
No / Zero RV	N/A
Licence charge (mixed properties)	N/A
Licence charge (standard commercial)	N/A
Assessed Tariff - Band 1	84.7
Assessed Tariff - Band 2	254.2
Assessed Tariff - Band 3	753.2
Assessed description 4	N/A
Assessed description 5	N/A
Assessed description 6	N/A
Assessed description 7	N/A
Assessed description 8	N/A
Assessed description 9	N/A
Assessed description 10	N/A
Variable	£ per unit
RV < £1,001	N/A
RV £1,001 - £5,000	N/A
RV £5,001 - £50,000	N/A
RV >£50,000	N/A
Estimated volume (m3)	N/A
Assessed description 1	N/A
Assessed description 2	N/A
Assessed description 3	N/A
Assessed description 4	N/A
Assessed description 5	N/A
Assessed description 6	N/A
Assessed description 7	N/A
Assessed description 8	N/A
Assessed description 9	N/A
Assessed description 10	N/A
Other	£ Per annum
Sprinkler	N/A
Meter minimum equivalent	N/A
Single lock-up garage	N/A
Water/washdown Points 1 Allotment Tanks 1	N/A N/A
Cricket Pitch Tennis Court	N/A N/A
Ornamental Pond/Fountain	N/A N/A
Block lock-up garage	N/A N/A
	N/A N/A
Swimming pool <90m3 capacity Swimming pool 90+m3 capacity	N/A N/A
	N/A N/A
Supplementary charges - swimming pool (circulating) Supplementary charges - swimming pool (non-circulating)	N/A N/A
	N/A N/A
Other - description 1	N/A N/A
Other - description 2	N/A N/A
Other - description 3	N/A N/A
Other - description 4	IN/A
Other - description 5	N/A



Company comments		

Special Agreement Information 2023/24





General Notes:

Prices shown are wholesale charges.

All prices stated on this sheet are defined under specific agreements with individual customers, and will be applicable to specific premises (SPIDs) and not available generally.

Table 1a: Potable Water

Reference number of customer to whom potable water services is provided	Volumetric charge (£/m3)	Standing charge (£)	Notes
	2023/24	2023/24	
NESPOT02	0.0000	0.00	Historic allowance for up to 227m ³ per year of free water.
NESPOT03	0.0000	0.00	Historic allowance for up to 227m ³ per year of free water.
NESPOT04	0.0432	21.10	
NESPOT05	1.1916	21.10	Property Billed a set volume per year.
NESPOT06	1.1916	21.10	Property Billed a set volume per year.
NESPOT07	1.1916	21.10	Property Billed a set volume per year.
NESPOT08 - 15	0.0000	0.00	Historic free supply of water.
NESPOT17 - 20	0.0000	0.00	Historic free supply of water.
NESPOT22	0.0000	0.00	Historic allowance for up to 429m ³ per year of free water.
NESPOT23	0.0000	0.00	Historic allowance for up to 415m ³ per year of free water.
NESPOT24	0.0000	0.00	Historic allowance for up to 415m ³ per year of free water.

Table 1b: Non-Potable Water

ONPOT3	0.9119		Provision of supply of non-potable water from redundant bore hole
	2023/24	2023/24	
rence number of customer to whom non-potable water services is provided	charge (£/m3)	charge (£)	Notes
	Volumetric	Standing	

Table 2: Sewerage

Reference number of customer to whom sewerage services is provided	Volumetric charge (£/m3) 2023/24	Standing charge (£) 2023/24	Notes
NESSEW04 - 16	0.0000	0	Historic free supply of sewerage

Table 3: Trade Effluent

Reference number of customer to whom trade effluent services are provided		Notes
NESTE2		This contract is charged at published tariffs, but gets a daily free volume allowance.
NESTE8		This is a commercially negotiated contract. For more detail about wholesale charges, enquiries should be directed to the NWL wholesale team
NESTE9		This is a commercially negotiated contract. For more detail about wholesale charges, enquiries should be directed to the NWL wholesale team
NESTE10		This is a commercially negotiated contract. For more detail about wholesale charges, enquiries should be directed to the NWL wholesale team
NESTE11		This is a commercially negotiated contract. For more detail about wholesale charges, enquiries should be directed to the NWL wholesale team
NESTE14		This is a commercially negotiated contract. For more detail about wholesale charges, enquiries should be directed to the NWL wholesale team