

APPLICATION ALLOWANCE

Against charges for domestic customers

Please ensure that you complete **all four sections** of this questionnaire and return it to us together with any additional information that we have requested to the address found on the reverse of this form. Further information can also be found on our website **www.nwl.co.uk** or if you need any assistance in completing this form, please contact the Property Management team by ringing our customer contact centre on **0345 733 5566** 8am to 8pm, Monday to Friday.

SECTION 1- YOUR DETAILS

| This application mus | t be completed by the person | responsible for the pay | ment of sewer | age charges. | | |
|----------------------|---|--------------------------------|---------------------|--------------------------|--------------------------------------|--|
| Your name: | | | | | | |
| House number/nam | ne: | | | | | |
| Street: | | | | | | |
| Town: | | Postcode: | | | | |
| Age of property: | 0-10 years | 10-20 years | 20-50 |) years | 50+ years | |
| Account reference | number (from your bill): | | | | | |
| Daytime telephone | number: | | | | | |
| SECTION 2 - | FOUL (USED) WATE | R | | | | |
| | sewerage charge relates to the hand basin, bath, shower) and | | | | he property by domestic water sher). | |
| 2.1 WHERE D | OOES THE FOUL (USED) W | ATER FROM THE A | OVE PROPE | ERTY DRAIN? | | |
| No | orthumbrian Water's sewerage | e system (please go to S | Section 3) | Septic tank, o | cesspool or treatment plant | |
| O | ther (please specify) | | | Don't know (| please go to Question 2.6) | |
| | ROPERTY HAS A SEPTIC TING STATEMENTS BEST D | | | | PLANT, WHICH OF THE | |
| T | ne septic tank/cesspool/treatme | ent plant only serves my | property | | | |
| Th | The septic tank/cesspool/treatment plant serves a number of properties* | | | | | |
| | lease list the address of each property e reverse of this form. | served by the septic tank/cess | spool/treatment pla | ant on the additional ir | nformation section found on | |

| 2.3 | DOES THE SEPTIC TANK/TREATMENT PLANT HAVE AN OVERFLOW THAT IS CONNECTED TO NORTHUMBRIAN WATER'S SEWERAGE SYSTEM? | | | | | | |
|-------------------|--|---|--------------------------------|--|--|--|--|
| | Yes | No | Don't know | | | | |
| 2.4 | DOES A THIRD PARTY OTHER TANK/TREATMENT PLANT? | THAN NORTHUMBRIAN WATER EMPTY THE SEPT | ric | | | | |
| | Yes | □ No | | | | | |
| 2.5 | IF YES, PLEASE ADVISE US W | HO CURRENTLY PROVIDES THIS EMPTYING SERV | /ICE | | | | |
| | | rith the completed questionnaire, a copy of the most recent enance agreement for the apparatus. This will enable us to | | | | | |
| 2.6 | | THE FOUL WATER DISCHARGES TO, DO YOU PA PARTY OTHER THAN NORTHUMBRIAN WATER T TY? | | | | | |
| | Yes | No | | | | | |
| SECT | TION 3 - SURFACE WATE | R DRAINAGE | | | | | |
| This ch | arge covers the removal and treatment | of surface water (rainwater) from your property | | | | | |
| | SURFACE WATER FROM ANY PARAGE SYSTEM? | ART OF THE ROOF OR HARD STANDING AREAS D | RAIN TO THE PUBLIC | | | | |
| | Yes | No | | | | | |
| IF NO, | WHERE DOES THE SURFACE W | ATER DISCHARGE? | | | | | |
| | Watercourse (river/stream) | Lake or pond | Soakway or lagoon | | | | |
| | Other (Please specify): | | | | | | |
| SECT | ΓΙΟΝ 4 - DRAWING OF TH | IE PROPERTY | | | | | |
| arrange sewera | ements for the property. Examples of fo | from above) in the space below showing both the foul and our typical arrangements for properties that are eligible to our assistance. Please feel free to provide any additional in | claim for an allowance against | | | | |
| | | | | | | | |
| | | | | | | | |
| | | | | | | | |
| | | | | | | | |
| | | | | | | | |
| | | | | | | | |
| | | | | | | | |
| | | | | | | | |
| | | | | | | | |
| | | | | | | | |
| 1 | | | ı | | | | |

I the undersigned, believe that the enclosed information represents a true and accurate representation of my property and I agree to allow an authorised representative of Northumbrian Water onto my site at any reasonable time to verify the drainage arrangements.

Signed: Date:

TYPICAL EXAMPLES OF PROPERTIES ELIGIBLE TO CLAIM FOR AN ALLOWANCE **AGAINST SEWERAGE CHARGES**

NB - views from above.

FIGURE 1

Typical soakaway for surface water Surface water allowance available oul (used) water allowance available

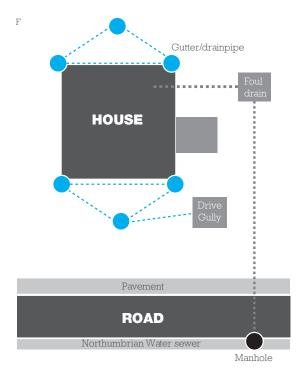
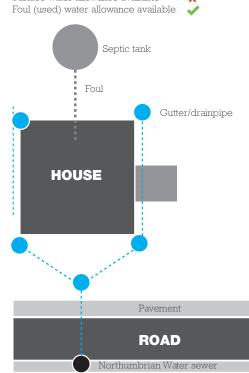


FIGURE 3

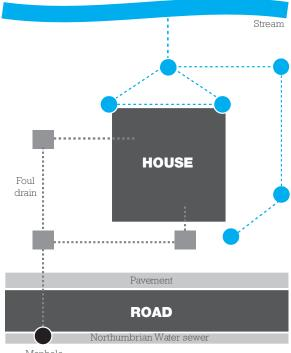
Typical septic tank for the foul (used) water Surface water allowance available



Manhole

FIGURE 2

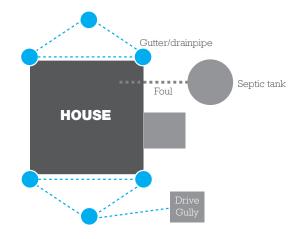
Typical surface water discharge to a watercourse Surface water allowance available Foul (used) water allowance available



Manhole

FIGURE 4

Typical septic tank for the foul (used water) with a soakaway for surface water Surface water allowance available Foul (used) water allowance available





FOR OFFICE USE ONLY Property ref. no: Foul allowance granted: Yes No If no, the reason not granted: Effective date: Surface water allowance granted: Yes No If no, the reason not granted: Authorised by: Date: Please send the completed form together with any additional information to the following address: Northumbrian Water, PO Box 407 Abbey Road, Durham DH1 9WW

www.nwl.co.uk

Email us at: propertydata@nwl.co.uk

ADDITIONAL INFORMATION

Tel: 0345 733 5566 (8.00am to 8.00pm, Monday to Friday).